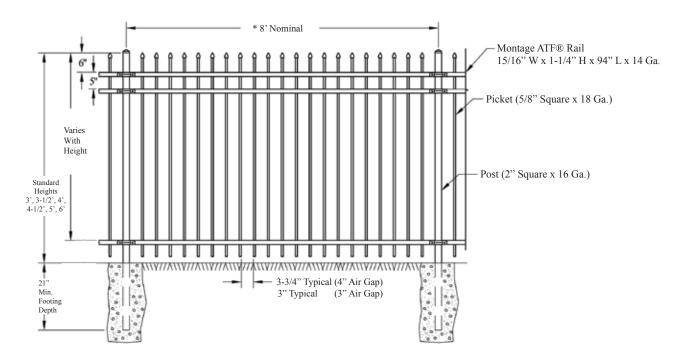
# MONTAGE ATF® WELDED RESIDENTIAL ORNAMENTAL FENCE

#### TYPICAL PANEL DRAWING

(Classic Style shown; Genesis, Majestic, Warrior, Crescent and Gemini also available)



\* Refer to Construction Specification Table on Page 1-8 for recommended (Post Spacing by Bracket Type)

E-Coat<sup>TM</sup> PROTECTION

#### UNIQUE PROFUSION WELDING PROCESS

PATENT D466,620 6,811,145 7,071,439

ATF®
RACKABLE DESIGN
PATENT D466,621 7,071,439



- AUTOMATICALLY FUSION WELDED AT ALL INTERSECTIONS
- NO EXPOSED WELDS VIRTUALLY SEAMLESS APPEARANCE
- GOOD NEIGHBOR PROFILE SAME ON BOTH SIDES
- CONSISTENTLY HIGH QUALITY LEVEL EVERY PANEL
- ZINC-PHOSPHATIZED GALVANIZED STEEL BASE MATERIAL

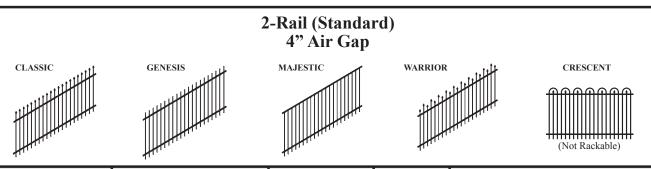


Page 2-1 Effective: 04-15-11

### **MONTAGE ATF® PANELS**

### AmeristanFence,

1-888-333-3422 FAX: 1-877-926-3747



(NOMINAL) PANEL HEIGHT	ITEM NUMBER	PANEL WEIGHT	PALLET QUANTITY	STOCKING STYLE/COLOR
3' H	R <u>*</u> <u>X</u> 234	30	40	MAJ/BLK
3-1/2° H	R <u>*</u> <u>X</u> 240	33	40	MAJ/BLK
4' H	R <u>*</u> <u>X</u> 246	36	40	MAJ, CLS, GEN/BLK & MAJ/BRZ
5' H	R <u>*</u> <u>X</u> 258	43	40	MAJ, CLS, GEN/BLK

STYLE SELECTION =  $\underline{*}$   $\underline{X} = \underline{COLOR\ SELECTION}$ 

 $CLASSIC = \underline{C} \underline{B} = BLACK$ 

GENESIS =  $\mathbf{G}$   $\mathbf{N}$  = BRONZE

MAJESTIC = MWARRIOR =  $\underline{\mathbf{W}}$  $CRESCENT = \underline{L}$ 


GEMINI = N/A IN 4" AIR GAP

(8' Nominal) 94" Actual Panel Width

5/8" Sq x 18 Ga. Picket = (21 - Pickets per Panel)







(NOMINAL) PANEL HEIGHT	ITEM NUMBER	PANEL WEIGHT	PALLET QUANTITY	STOCKING STYLE/COLOR
3'H	R <u>*</u> <u>X</u> 234-3	34	40	N/A
3-1/2° H	R <u>*</u> <u>X</u> 240-3	38	40	N/A
4' H	R <u>*</u> <u>X</u> 246-3	44	40	N/A

 $\underline{STYLE} \ \underline{SELECTION} = \quad \underline{*} \quad \underline{X} = \underline{COLOR} \ \underline{SELECTION}$ 

 $MAJESTIC = \underline{\mathbf{M}} \quad \underline{\mathbf{B}} = BLACK$ 

GEMINI =  $\underline{\mathbf{H}}$   $\underline{\mathbf{N}}$  = BRONZE

CLASSIC = N/A IN 3" AIR GAP

GENESIS = N/A IN 3" AIR GAP

WARRIOR = N/A IN 3" AIR GAP

CRESCENT = N/A IN 3" AIR GAP

\* Non-Stocking panel styles/colors must be purchased in full pallet quantities.
\* Genesis panels in both Black and Bronze are packaged with (Black) 5/8" Sq picket plugs.

Page 2-2 Effective: 04-15-11

(8' Nominal) 94" Actual Panel Width

# MONTAGE ATF® PANELS

## MAMERISTAR FENCE, CON

1-888-333-3422 FAX: 1-877-926-3747

2-Rail (Flush Bottom)

4" Air Gap

CLASSIC GENESIS MAJESTIC WARRIOR CRESCENT

(NOMINAL) PANEL HEIGHT	ITEM NUMBER	PANEL WEIGHT	PALLET QUANTITY	STOCKING STYLE/COLOR
3'H	R <u>*</u> <u>X</u> 234F	30	40	MAJ/BLK
3-1/2° H	R <u>*</u> <u>X</u> 240F	33	40	MAJ/BLK
4' H	R <u>*</u> <u>X</u> 246F	36	40	MAJ/BLK
5' H	R <u>*</u> <u>X</u> 258F	43	40	MAJ/BLK

 $\underline{STYLE\ SELECTION} = \quad \underline{*} \quad \underline{X} = \underline{COLOR\ SELECTION}$ 

 $CLASSIC = \underline{C} \underline{B} = BLACK$ 

GENESIS =  $\mathbf{G}$   $\mathbf{N}$  = BRONZE

 $\begin{aligned} \text{MAJESTIC} &= & \underline{\mathbf{M}} \\ \text{WARRIOR} &= & \underline{\mathbf{W}} \\ \text{CRESCENT} &= & \underline{\mathbf{L}} \end{aligned}$ 


GEMINI = N/A IN 4" AIR GAP

(8' Nominal) 94" Actual Panel Width

5/8" Sq x 18 Ga. Picket = (21 - Pickets per Panel)







(NOMINAL) PANEL HEIGHT	ITEM NUMBER	PANEL WEIGHT	PALLET QUANTITY	STOCKING STYLE/COLOR
3' H	R <u>*</u> <u>X</u> 234F-3	34	40	N/A
3-1/2° H	R <u>*</u> <u>X</u> 240F-3	38	40	N/A
4' H	R <u>*</u> <u>X</u> 246F-3	44	40	MAJ/BLK

 $\underline{STYLE\ SELECTION} = \quad \underline{*} \quad \underline{X} = \underline{COLOR\ SELECTION}$ 

 $MAJESTIC = \underline{\mathbf{M}} \quad \underline{\mathbf{B}} = BLACK$ 

GEMINI =  $\underline{\mathbf{H}}$   $\underline{\mathbf{N}}$  = BRONZE

CLASSIC = N/A IN 3" AIR GAP

GENESIS = N/A IN 3" AIR GAP

WARRIOR = N/A IN 3" AIR GAP

CRESCENT = N/A IN 3" AIR GAP

\* Non-Stocking panel styles/colors must be purchased in full pallet quantities.

\* Genesis panels in both Black and Bronze are packaged with (Black) 5/8" Sq picket plugs.

(8' Nominal) 94" Actual Panel Width

## **MONTAGE ATF® PANELS**

CLASSIC

### AmeristanFence,

1-888-333-3422 FAX: 1-877-926-3747

(Not Rackable)

3-Rail (Standard) 4" Air Gap MAJESTIC WARRIOR CRESCENT

(NOMINAL) PANEL HEIGHT	ITEM NUMBER	PANEL WEIGHT	PALLET QUANTITY	STOCKING STYLE/COLOR
3' H	R <u>*</u> <u>X</u> 334	35	40	MAJ, CLS, GEN/BLK
3-1/2° H	R <u>*</u> <u>X</u> 340	39	40	MAJ, CLS, GEN/BLK
4' H	R <u>*</u> <u>X</u> 346	42	40	MAJ, CLS, GEN, WAR, CRE/BLK & MAJ, GEN/BRZ
5' H	R <u>*</u> <u>X</u> 358	49	40	MAJ, CLS, GEN, WAR/BLK & MAJ, CLS/BRZ
6' H	R <u>*</u> <u>X</u> 370	55	40	MAJ, CLS, GEN, WAR/BLK & CLS, GEN/BRZ

 $\underline{\textbf{STYLE SELECTION}} =$  $\underline{\mathbf{X}} = \underline{\mathbf{COLOR}} \ \underline{\mathbf{SELECTION}}$ 

> CLASSIC =  $\underline{\mathbf{C}}$   $\underline{\mathbf{B}}$  = BLACK

GENESIS

 $\underline{\mathbf{G}}$   $\underline{\mathbf{N}}$  = BRONZE GENESIS =

MAJESTIC = WARRIOR = CRESCENT =

> GEMINI = N/A IN 4" AIR GAP


(8' Nominal) 94" Actual Panel Width

5/8" Sq x 18 Ga. Picket = (21 - Pickets per Panel)









(NOMINAL) PANEL HEIGHT	ITEM NUMBER	PANEL WEIGHT	PALLET QUANTITY	STOCKING STYLE/COLOR
3'H	R <u>*</u> <u>X</u> 334-3	40	40	N/A
3-1/2° H	R <u>*</u> <u>X</u> 340-3	44	40	N/A
4' H	R <u>*</u> <u>X</u> 346-3	50	40	MAJ, CLS, GEN/BLK
5' H	R <u>*</u> <u>X</u> 358-3	55	40	MAJ, CLS/BLK
6° H	R <u>*</u> <u>X</u> 370-3	62	40	MAJ, CLS/BLK

STYLE SELECTION =  $\underline{*}$   $\underline{X} = \underline{COLOR\ SELECTION}$ 

 $CLASSIC = \underline{C} \underline{B} = BLACK$ 

GENESIS =  $\underline{\mathbf{G}}$   $\underline{\mathbf{N}}$  = BRONZE

 $MAJESTIC = \underline{M}$ GEMINI =  $\mathbf{H}$ 

WARRIOR = N/A IN 3" AIR GAP CRESCENT = N/A IN 3" AIR GAP

Non-Stocking panel styles/colors must be purchased in full pallet quantities.
 Genesis panels in both Black and Bronze are packaged with (Black) 5/8" Sq picket plugs.

(8' Nominal) 94" Actual Panel Width

# MONTAGE ATF® PANELS

### DAMERISTARFENCE, CON

1-888-333-3422 FAX: 1-877-926-3747



(NOMINAL) PANEL HEIGHT	ITEM NUMBER	PANEL WEIGHT	PALLET QUANTITY	STOCKING STYLE/COLOR
3' H	R <u>*</u> <u>X</u> 334F	35	40	MAJ/BLK
3-1/2' H	R <u>*</u> <u>X</u> 340F	39	40	MAJ/BLK
4' H	R <u>*</u> <u>X</u> 346F	42	40	MAJ/BLK
4-1/2' H	R M <u>X</u> 354F	48	40	(ONLY AVAILABLE IN MAJ) BLK
5' H	R <u>*</u> <u>X</u> 358F	49	40	MAJ, CLS, GEN/BLK
6' H	R <u>*</u> <u>X</u> 370F	55	40	MAJ, CLS/BLK

 $\underline{STYLE\ SELECTION} = \quad \underline{*} \quad \underline{X} = \underline{COLOR\ SELECTION}$ 

 $CLASSIC = \quad \underline{\mathbf{C}} \quad \underline{\mathbf{B}} = BLACK$ 

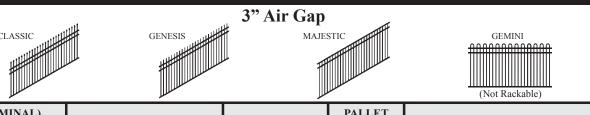
GENESIS =  $\underline{\mathbf{G}}$   $\underline{\mathbf{N}}$  = BRONZE

 $\begin{array}{ll} \text{MAJESTIC} = & \underline{\mathbf{M}} \\ \text{WARRIOR} = & \underline{\mathbf{W}} \\ \text{CRESCENT} = & \underline{\mathbf{L}} \end{array}$ 

GEMINI = N/A IN 4" AIR GAP

(8' Nominal) 94" Actual Panel Width

5/8" Sq x 18 Ga. Picket = (21 - Pickets per Panel)



(NOMINAL) PANEL HEIGHT	ITEM NUMBER	PANEL WEIGHT	PALLET QUANTITY	STOCKING STYLE/COLOR
3' H	R <u>*</u> <u>X</u> 334F-3	40	40	N/A
3-1/2° H	R <u>*</u> <u>X</u> 340F-3	44	40	N/A
4' H	R <u>*</u> <u>X</u> 346F-3	50	40	MAJ/BLK
4-1/2° H	R M <u>X</u> 354F-3	55	40	(ONLY AVAILABLE IN MAJ) N/A
5' H	R <u>*</u> <u>X</u> 358F-3	56	40	N/A
6' H	R <u>*</u> <u>X</u> 370F-3	63	40	N/A

 $\underline{STYLE\ SELECTION} = \quad \underline{*} \quad \underline{X} = \underline{COLOR\ SELECTION}$ 

CLASSIC =  $\underline{\mathbf{C}}$   $\underline{\mathbf{B}}$  = BLACK

GENESIS =  $\underline{\mathbf{G}}$   $\underline{\mathbf{N}}$  = BRONZE

 $MAJESTIC = \underline{\mathbf{M}}$ 

GEMINI =  $\underline{\mathbf{H}}$ 

WARRIOR = N/A IN 3" AIR GAP

CRESCENT = N/A IN 3" AIR GAP

\* Non-Stocking panel styles/colors must be purchased in full pallet quantities.

\* Genesis panels in both Black and Bronze are packaged with (Black) 5/8" Sq picket plugs.

(8' Nominal) 94" Actual Panel Width

## MONTAGE ATF®

# Ameristar Fence..... BRACKETS

1-888-333-3422 FAX: 1-877-926-3747

	BLAC	CK	COLOR		BAG	nov	
ITEM DESCRIPTION	BLACK PART NO.	DEALER PRICE	BRONZE DEALER PART NO. PRICE		QTY	BOX QTY	WT EA.
Montage Universal	BB102		BN102		2	100	.27
Boulevard Bracket	bolts and 1/4	" flange nu	stainless steel. Packaged in polybag with #10 x 3/4" self-drilling screws, 1/4" x 1-1/2" car. Works universally for lines, ends, and corners. Packaged 2 per bag.  IN BAG QUANTITIES.  LINE  END  CORNER				
Montage Line	BB104		BN104		2	80	.47
Bracket	Made from high strength stainless steel. Used as boulevard bracket around a 2" post to join two adjacent panels in line. Packaged in polybag with #10 x 3/4" self-drilling screws, 1/4" x 1-1/2" carriage bolts and 1/4" flange nuts. Packaged 2 per bag. MUST BE ORDERED IN BAG QUANTITIES.						
Montage Flat Mount	BB105		BN105		2	150	.15
Bracket	with #14 x 3/	4" self-drill	stainless steel. Can be used to attach pane ing screws, 1/4" x 1-1/2" carriage bolts and UANTITIES.				
Montage Swivel	BB106		BN106		2	76	.20
Bracket	Heavy-duty cast aluminum. For oblique angles. Packaged in polybag with #10 x 3/4" self-drilling screws and #10 x 5/8" flat head phillips screw. Packaged 2 per bag. MUST BE ORDERED IN BAG QUANTITIES.						

#### $\mathbf{ADORNMENTS^{TM}}$

ITEM DESCRIPTION			PART NUMBER		SIZE	UNIT			
HEM DESCRIPTION	BLACK PART NO.						WT EA.		
Quad-Flare	AB301	1.10	AN301	1.10	5/8"	Ea.	.2		
		to "Genesis™" style p	Heavy-duty cast aluminum. The four nanels (21 required per panel on standa						
Triad	AB302	1.10	AN302	1.10	5/8"	Ea.	.2		
		to "Genesis™" style	Heavy-duty cast aluminum. Three di panels (21 required per panel on standa				lon		
Serpentine Scroll	HB059	4.38	HN059	4.38		Ea.	.75		
69 <u>:</u> C0		Fits onto the face of 5/8" square pickets. Die cast aluminum. Can be mounted in a line between the top rails of 3-rail panels or grouped in Arched Swing Gates. Furnished with #10 x 3/4" self-drilling screws. (11 required per panel). Not available for 3" Air Gap spacing.							
Butterfly Scroll	HB058	2.24	HN058	2.24		Ea.	.2		
			s. Die cast aluminum. Can be mounted shed with #10 x 3/4" self-drilling screv						
Double Ring	AB102	3.92	AN102 (N/S)	4.12		Ea.	.7		
			s. Die cast aluminum. Can be mounte nished with #14 x 3/4" self-drilling scr						
Corona	AB103	1.42	AN103 (N/S)	1.42		Ea.	.35		
		Fits onto face of 5/8" square pickets. Pressed steel ring. Can be mounted in a line between the top rails of 3-rail panels to give the look of ornamental circles (11 required per panel). Includes two (2) #10 x 1/2" self-drilling screws. Not available for 3"							
Picket Plug	AB502	3.32		3.32	5/8"	21/Bag	.06		
	5/8" plug for flat t	op pickets. SOLD IN	N BAG QUANTITY ONLY.						

N/S = Non Stock

## **MONTAGE ATF®**

# Ameristar Fence...... FASTENERS

1-888-333-3422 FAX: 1-877-926-3747

ITEM DESCRIPTION	ITEM DESCRIPTION PART NUMBER / COLOR						
	BLACK PART NO.	BRONZE PART NO.	DEALER PRICE	SIZE	UNIT OF MEASURE	WT EA.	
Self-Drilling Screws	HB524P-50	HN524P-50	6.50	#14 X 3/4"	50/Bag	.6	
(Jun=	Stainless steel he	Stainless steel hex head self-drilling screws for brackets and adornments.					
Self-Drilling Screws	HB539P-50	HN539P-50	5.00	#10 x 3/4"	50/Bag	.6	
	Stainless steel he	x head self-drilling screws for brackets and adornments.					
Phillips Head Screws	H519P		.07	#10 x 5/8"	Ea.	.005	
•	Stainless steel flat head screw for setting angle on Montage swivel bracket.						
Carriage Bolts	HB511P-20	HN511P-20	2.76	1/4" x 1-1/2"	20/Bag	.5	
	Stainless steel carriage bolts for brackets.						
Flange Nuts	HB541P-20	HN541P-20	3.40	1/4"	20/Bag	.2	
	1/4" Stainless ste	eel flange nuts for brackets.					

### **CUSTOM FINISHES**

	BLA	CK	COLOR	COLOR			
ITEM DESCRIPTION	BLACK PART NO.	DEALER PRICE	BRONZE PART NO.	DEALER PRICE	WEIGHT EACH		
Paint Pen	PB100	11.63	PN100	12.21	.5		
	Custom finishes in the two standard Montage Fence colors.						
Zinc-Rich Paint Pen			PZ100	11.63	.5		
	Priming required for cut steel edges prior to application of Ameristar Custom Finishes NOTE: All cut rail ends must be seal coated with Zinc Rich Primer and Ameristar's custom touch-up paint or the warranty is void.						
Spray Paint	FB100	8.18	FN100	9.23	1.1		
Marie   Mari	Custom finishes in the two standard Montage Fence colors.						
Zinc-Rich Primer			FZ100	9.23	1.1		
	Ideal for priming cut steel edges of Montage Fence components prior to applying appropriate custom finish color.  NOTE: All cut rail ends must be seal coated with Zinc Rich Primer and Ameristar's custom touch-up paint or the warranty is void.						

Effective: 04-15-11

#### Montage® Residential - Steel Ornamental Fence System - Fusion Welded and Rackable **CONSTRUCTION SPECIFICATION - SECTION 32 31 00**

#### 1.01 WORK INCLUDED

The contractor shall provide all labor, materials and appurtenances necessary for installation of the welded ornamental steel fence system defined herein at (specify project site).

#### 1.02 RELATED WORK

Section \_ \_ \_ - Earthwork

Section - Concrete

#### 1.03 SYSTEM DESCRIPTION

The manufacturer shall supply a total fence system of (specify Montage® standard picket space or Montage Pool, Pet & Play® 3" air space) Welded and Rackable (ATF - All Terrain Flexibility) Ornamental Steel (specify Classic™, Majestic™,  $\underline{Genesis^{TM}}, \underline{Warrior^{TM}}, \underline{Crescent^{TM}}, \underline{or} \; \underline{Gemini^{TM}}) \; \text{design.} \; \; \text{The system shall include all components (i.e., panels, posts, gates)} \\$ and hardware) required.

#### 1.04 QUALITY ASSURANCE

The contractor shall provide laborers and supervisors who are thoroughly familiar with the type of construction involved and materials and techniques specified.

#### 1.05 REFERENCES

 $ASTM\,A653/A653M-Standard\,Specification\,for\,Steel\,Sheet, Zinc-Coated\,(Galvanized)\,or\,Zinc-Iron\,Alloy\,Coated\,(Galvannealed)$ by the Hot-Dip Process. ASTM B117 - Practice for Operating Salit-Spray (Fog) Apparatus. ASTM D523 - Test Method for Specular Gloss. ASTM D714 - Test Method for Evaluating Degree of Blistering in Paint. ASTM D822 - Practice for Conducting Tests on Paint and Related Coatings and Meterials using Filtered Open-Flame Carbon-Arc Light and Water Exposure Apparatus. ASTM D1654 - Test Method for Evaluation of Painted or Coated Specimens Subjected to Corrosive Environments. Method for Calculation of Color Differences from Instrumentally Measured Color Coordinates. ASTM D2794 - Test Method for Resistance of Organic Coatings to the Effects of Rapid Deformation (Impact). ASTM D3359 - Test Method for Measuring Adhesion by Tape Test. ASTM F2408 - Ornamental Fences Employing Galvanized Steel Tubular Pickets.

#### 1.06 SUBMITTAL

The manufacturer's literature shall be submitted prior to installation

#### 1.07 PRODUCT HANDLING AND STORAGE

Upon receipt at the job site, all materials shall be checked to ensure that no damage occurred during shipping or handling. Materials shall be stored in such a manner to ensure proper ventilation and drainage, and to protect against damage, weather, vandalism

#### 2.01 MANUFACTURER

The fence system shall conform to (specify Montage® standard picket space or Montage Pool, Pet & Play® 3" air space)  $\textit{Welded and Rackable} \ (\text{ATF-All Terrain Flexibility}) \ Ornamental \ Steel, \\ (\textbf{specify Classic}^{TM}, \textbf{Majestic}^{TM}, \textbf{Genesis}^{TM}, \textbf{Warrior}^{TM}, \textbf{Majestic}^{TM}, \textbf{Majestic}^$ CrescentTM, or GeminiTM) design, (specify extended picket or flush) bottom rail treatment, (specify 2-Rail, 3-Rail or 4-Rail) tyle manufactured by Ameristar Fence Products, Inc., in Tulsa, Oklahoma

#### 2.02 MATERIAL

- A. Steel material for fence panels and posts conform to the requirements of ASTM A653/A653M, with a miniumum yield strength of 45,000 psi (310 MPa) and a minimum zinc (hot-dip galvanized) coating weight of  $0.60 \text{ oz/ft}^2$  (184 g/m²), Coating Designation G-60. A minimum of 62% of the steel material shall be derived from recycled scrap metal.
- B. Material for pickets shall be 5/8" square x 18 Ga. tubing. The rails shall be steel channel, 1.25" x 0.92" x 14 Ga. Picket holes in the rail shall be spaced (specify 4.334" o.c. for standard picket space or 3.500" o.c. for 3" air space). Fence posts shall be a minimum of 2" square x 16 Ga. Gate posts shall meet the minimum requirements of Table 1

- A. Pickets, rails and posts shall be pre-cut to specified lenghts. Rails shall be pre-punched to accept pickets
- B. Pickets shall be inserted into the pre-punched holes in the rails and shall be aligned to standard spacing using a specially calibrated alignment fixture. The aligned pickets and rails shall be joined at each picket-to-rail intersection by Ameristar's proprietary fusion welding process, thus completing the rigid panel assembly (Note: The process produces a virtually seamless, spatter-free good-neighbor appearance, equally attractive from either side of the panel).
- C. The manufactured panels and posts shall be subjected to an inline electrode position coating (E-Coat) process consisting of a multi-stage pretreatment/wash (with zinc phosphate), followed by a duplex application of an epoxy primer and an acrylic topcoat. The minimum cumulative coating thickness of epoxy and acrylic shall be 2 mils (0.058 mm). The color shall be (specify Black or Bronze). The coated panels and posts shall be capable of meeting the performance requirements for each quality characteristic shown in Table 2 (Note: The requirements in Table 2 meet or exceed the coating performance criteria of ASTM F2408).
- D. The manufactured fence system shall be capable of meeting the vertical load, horizontal load, and infill performance requirements for Industrial weight fences under ASTM F2408
- E. Gates shall be fabricated using welded ornamental panel material and gate ends having a 1-1/4" square cross-sectional size. All rail and upright intersections shall be joined by welding. All picket and rail intersections shall also be joined by

#### 3.01 PREPARATION

All new installation shall be laid out by the contractor in accordance with the construction plans

#### 3.02 FENCE INSTALLATION

Fence post shall be spaced according to Table 3, plus or minus 1/2". For installations that must be racked to follow sloping grades, the post spacing dimension must be measured along the grade. Fence panels shall be attached to posts with brackets supplied by the manufacturer. The "Earthwork" and "Concrete" sections of this specification shall govern material require-

#### 3.03 FENCE INSTALLATION MAINTENANCE

When cutting/drilling rails or posts adhere to the following steps to seal the exposed steel surfaces; 1) Remove all metal shavings from cut area. 2) Apply zinc-rich primer to thoroughly cover cut edge and/or drilled hole; let dry. 3) Apply 2 coats of custom finish paint matching fence color. Failure to seal exposed surfaces per steps 1-3 above will negate warranty. Ameristar spray cans or paint pens shall be used to prime and finish exposed surfaces; it is recommended that paint pens be used to prevent overspray. Use of non-Ameristar parts or components will negate the manufactures' warranty.

#### 3.04 GATE INSTALLATION

Gate posts shall be spaced according to the manufacturers' gate drawings, dependent on standard out-to-out gate leaf dimensions and gate hardware selected. Type and quantity of gate hinges shall be based on the application; weight, height, and number of gate cycles. The manufacturers' gate drawings shall identify the necessary gate hardware required for the application. Gate hardware shall be provided by the manufacturer of the gate and shall be installed per manufacturer's recommendations 3.05 CLEANING

The contractor shall clean the jobsite of excess materials; post-hole excavations shall be scattered uniformly away from

Table 1 - Minimum Sizes for Montage Gate Post

	Gate Height						
Gate Opening	Up to & Including 4'	Over 4' Up to & Including 6'					
Up To & Including 4'	2" x 16 Ga.	2" x 16 Ga.					
Over 4', Up To & Including 6'	2" x 16 Ga.	2-1/2" x 16 Ga.					

**Table 2 - Coating Performance Requirements** 

Quality Characteristics	ASTM Test Method	Performance Requirments
Adhesion	D3359 - Method B	Adhesion (Retention of Coating) over 90% of test area (Tape and knife test).
Corrosion Resistance	B117, D714 & D1654	Corrosion Resistance over 1,000 hours (Scribed per D1654; failure mode is accumulation of 1/8" coating loss from scribe or medium #8 blisters).
Impact Resistance	D2794	Impact Resistance over 60 inch lb. (Forward impact using 0.625" ball).
Weathering Resistance	D822, D2244, D523 (60° Method)	Weathering Resistance over 1,000 hours (Failure mode is 60% loss of gloss or color variance of more than 3 delta-E color units).

Table 3 - Montage - Post Spacing By Bracket Type

	0 1 0 1 11								
Span	For CLASSIC, GENESIS, MAJESTIC, WARRIOR, CRESCENT & GEMINI 8' Nominal (94" Rail)								
Post Size	2"	2"	2"	2"					
Bracket Type	Montage Universal (BB102)	Montage Line Boulevard (BB104)	Montage Flat Mount (BB105)	Montage Swivel (BB106)					
Post Settings +/- 1/2" O.C.	96-3/4"	96-3/4"	96-3/4"	96-3/4"					

Note: When using BB106 swivel brackets on either or both ends of a panel installation, care must be taken to ensure the spacing between post and adjoining pickets meets applicable codes. This will require trimming one or both ends of the panel.



1555 N. MINGO RD. • TULSA, OKLAHOMA 74116 www.ameristarfence.com

> Page 2-8 Effective: 04-15-11

## MONTAGE ATF® / MONTAGE PLUS ATF® WELDED ORNAMENTAL FENCE WARRANTY

AMERISTAR\* Montage ATF\* and Montage Plus ATF\* Welded Ornamental Fences are manufactured from the highest quality materials by skilled craftsmen to meet the highest standards of workmanship in the industry. Galvanized steel framework is subjected to a multi-stage pretreatment/wash (with zinc phosphate), followed by a duplex cathodic electrocoat system consisting of an epoxy primer, which significantly increases corrosion protection, and an acrylic liquid topcoat, which provides the protection necessary to withstand adverse weathering effects.

The electrocoated surface on all Montage ATF\* and Montage Plus ATF\* Welded Ornamental panels, posts, and gates is guaranteed under normal and intended usage, against cracking, peeling, chipping, blistering or corroding commencing with the original purchase date and extending according to the applications defined in the table below. Normal and intended usage does not include physical damage, abrasion, or heavy salt spray exposure to the protective coating.

The following acts and/or omissions will void the subject warranty:

- Damage to the product caused by the property owner by use of landscape, gardening equipment, chemicals that may cause damage, and/or water sprinklers with high mineral content;
- · Damage caused by adhesion of chicken wire or other similar substance to the product;
- · Damage caused by allowing plant life of any sort to grow directly upon or in contact with any portion of the product or sap from trees;
- Any alteration to the product itself by the property owner including any on-site cutting or welding; and/or,
- Failure to follow any and all maintenance instructions provided by AMERISTAR at the time of sale to the original purchaser even if these instructions are not forwarded to the ultimate claimant under this warranty.
- When cutting Montage ATF® rails immediately seal the exposed surfaces by 1) Removing all metal shavings from cut area 2) Apply zinc-rich primer
  to thoroughly cover cut edge and drilled hole; let dry 3) Apply 2 coats of custom finish spray paint matching fence color. Failure to seal exposed surfaces per steps 1-3 above will negate warranty.
- · If contractor uses non Ameristar parts/components this will negate the warranty.

AMERISTAR\* Montage ATF\* and Montage Plus ATF\* Welded Ornamental Fences are also guaranteed for the same period of time against defects in workmanship or materials. Should any Montage ATF\* or Montage Plus ATF\* Welded Ornamental panel or post manufactured by Ameristar Fence Product fail in accordance with any of the above conditions, Ameristar Fence Products warrants to the original purchaser their redemption through replacement, renewal or issuance of a pro-rated credit. The choice of redemption method is solely at the discretion of Ameristar. If the pro-rated alternative is chosen, the amount will be based on the original cost of materials at the date of purchase multiplied by the appropriate time and exposure factor from the table below:

Application Length of Warranty

Fence Installations
0 to 1 Mile from Salt Water Coast Line 5 Years

Fence Installations
1 to 20 Miles from Salt Water Coast Line 10 Years

Fence Installations
Over 20 Miles from Salt Water Coast Line 20 Years

Note: Regardless of Location and Years in Service, evidence of historical salt spray exposure shall be considered as grounds to void any warranty obligations.

Notice of failure under the conditions of this waranty shall be sent to Ameristar Fence Products or its authorized representative, in writing, together with proof of purchase and shall specify the nature of the defect and when it was first observed as well as photographs of current site conditions. Should the fence be improperly installed, Ameristar Fence Products shall not be responsible for guaranteed performance or appearance of the material. Neither does this guarantee apply when failure or damage is due to improper use or application, abuse or misuse, salt spray exposure (see Table and Note), vandalism, or acts of God. Ameristar Fence Products reserves the right to inspect the material to determine validity of the claim.

Upon acceptance of the claim by Ameristar Fence Products or its authorized representative, redemption by replacement, renewal or issuance of a pro-rated credit shall be made by Ameristar Fence Products. Reimbursement for the cost of removal of existing material and the freight and installation of replacement material is <u>not</u> included in the guarantee, nor will Ameristar Fence Products provide those services.

The above constitutes the complete warranty by the manufacturer. No other agreement, written or implied, is valid. Ameristar Fence Products does not authorize any other person or agent to make any other express warranties. Ameristar Fence Products neither assumes nor authorizes any other person or agent to assume any other liability in connection with the Montage ATF\* and Montage Plus ATF\* Welded Ornamental Fence System.

PURCHASE DATE	
DEALER SIGNATURE	



1555 N. MINGO RD. • TULSA, OKLAHOMA 74116

Page 2-9 Effective: 04-15-11

## **MONTAGE ATF®** WELDED GATES

## MAMERISTAR FENCE, CON

1-888-333-3422 FAX: 1-877-926-3747

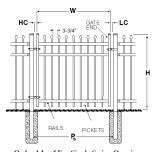
#### **GATE SPECIFICATIONS**

**STANDARD** Gate Ends: 1-1/4" Sq. (16 Ga.) Steel Rails: 15/16" W x 1-1/4" H (14 Ga.) Pickets: 5/8" Sq. (18 Ga.)

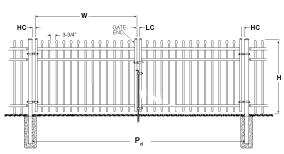
ARCHED (3.5'- 6' Openings) Gate Ends: 1-1/4" Sq. (16 Ga.) Steel Rails: 15/16" W x 1-1/4" H (14 Ga.) Pickets: 5/8" Sq. (18 Ga.)

All component intersections are welded for greater strength

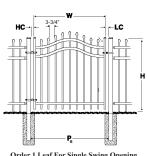
#### **GATE DRAWING DIMENSIONAL FORMAT**







Order 2 Leaves For Double Swing Opening



Order 1 Leaf For Single Swing Opening (Available only as single)

**W** = Outside To Outside Width of Finished Gate Leaf **H** = Height; HC = Hinge Clearance; LC = Latch Clearance;

 $P_s$  = Gate Post Spacing (Inside-To-Inside) for Single Gate;  $P_d$  = Gate Post Spacing (Inside-To-Inside) for Double Gate

#### See Montage Specification for Montage ATF Gate Post Recommendation

HARDWARE KITS & POST INTERSPACES FOR MONTAGE ATF <u>SINGLE SWING</u> WELDED STEEL GATES										
3	3-1/2' 4' 5' 6'			7'	8'					
ŀ	36-1/2"	45"	62-1/2"	71"	79-3/4"	96-1/2"				
HC		1-1/8"								
LC		3/4"								
P <sub>s</sub>	38-3/8"	46-7/8"	64-3/8"	72-7/8"	81-5/8"	98-3/8"				
HC		1-1/8"								
LC			3/4	4"						
P <sub>s</sub>	38-3/8"	46-7/8"	64-3/8"	72-7/8"	81-5/8"	98-3/8"				
	H HC LC P, HC LC P	DNTAGE ATF SING  3-1/2' H 36-1/2" HC LC P, 38-3/8" HC LC	DNTAGE ATF SINGLE SWING  3-1/2' 4'  H 36-1/2" 45"  HC  LC  P, 38-3/8" 46-7/8"  HC  LC	DNTAGE ATF SINGLE SWING WELDED  3-1/2' 4' 5' H 36-1/2" 45" 62-1/2" HC 1-1/ LC 3/4 P, 38-3/8" 46-7/8" 64-3/8" HC 1-1	DNTAGE ATF SINGLE SWING WELDED STEEL GA  3-1/2' 4' 5' 6'  H 36-1/2" 45" 62-1/2" 71"  HC 1-1/8"  LC 3/4"  P, 38-3/8" 46-7/8" 64-3/8" 72-7/8"  HC 1-1/8"	DNTAGE ATF SINGLE SWING WELDED STEEL GATES  3-1/2' 4' 5' 6' 7'  H 36-1/2" 45" 62-1/2" 71" 79-3/4"  HC 1-1/8"  LC 3/4"  P, 38-3/8" 46-7/8" 64-3/8" 72-7/8" 81-5/8"  HC 1-1/8"				

P <sub>s</sub> (Gate Post Spacing (Inside-To-Inside) for Single Gate = HC (Hinge	Clearance)
+ W (Out-To-Out Gate Width) + LC (Latch Clearance)	

HARDWARE KITS & POST INTERSPACES FOR MONTAGE ATF <u>DOUBLE SWING</u> WELDED STEEL GATES											
NOMINAL GATE 7' 8' 10' 12' 14' 16' OPENING							16'				
W = LEAF WIDTH 36-1/2" 45" 62-1/2" 71" 79-3/4" 96-1/2											
D&D DOUBLE	нс		3/4"								
GATE HARDWARE KIT	LC		3/4"								
#DDKM	P <sub>s</sub>	75-1/4" 92-1/4"		127-1/4"	144-1/4"	161-3/4"	195-1/4"				
P <sub>d</sub> (Gate Post Spacing (Inside-To-Inside) for Double Gate = 2 x HC (Hinge Clearance) + 2 x W (Out-To-Out Gate Width) + LC (Latch Clearance)											

Effective: 04-15-11 Page 2-10

## MONTAGE ATF® SINGLE SWING GATES

### MAMERISTAR FENCE, CON

1-888-333-3422 FAX: 1-877-926-3747











All Single Swing Gates include hardware with the exception of 7' and 8'.

All Single	<b>Swing Gates</b>	s include nardy	ion oi /	an	<b>a</b> 8′	•	TOR 3-1/2 & 5 OF ENTINGS	
(NOMINAL)	(NOMINAL)	(ACTUAL)	ITEM NUMBER	GATE	CHIDI	HAI PLIED	RDWARE	STOCKING
GATE HEIGHT	` ,	GATE LEAF WIDTH		WEIGHT	_	YES	HDW KIT PART #	STYLE/COLOR
	*3-1/2'	36-1/2"	W <u>*</u> X 234-42M	19		•	DSKM	N/A
	4'	45"	W <u>* X</u> 234-48M	22		•	DSKM	N/A
3' H	*5'	62-1/2"	W <u>* X</u> 234-60M	27		•	DSKM	N/A
	6'	71"	W <u>* X</u> 234-72M	30		•	DSKM	N/A
	7'	79-3/4"	W <u>* X</u> 234-84	31	•	See H	ardware Section	N/A
	8'	96-1/2"	W <u>* X</u> 234-96	36	•	for R	ecommendation	N/A
	*3-1/2'	36-1/2"	W <u>*</u> <u>X</u> 240-42M	21		•	DSKM	N/A
	4'	45"	W <u>*</u> <u>X</u> 240-48M	24		•	DSKM	N/A
3-1/2' H	*5'	62-1/2"	W <u>*</u> <u>X</u> 240-60M	31		•	DSKM	N/A
	6'	71"	W <u>*</u> <u>X</u> 240-72M	34		•	DSKM	N/A
	7'	79-3/4"	W <u>*</u> <u>X</u> 240-84	35	•		ardware Section	N/A
	8'	96-1/2"	W <u>*</u> <u>X</u> 240-96	41	•	for R	ecommendation	N/A
	*3-1/2'	36-1/2"	W <u>*</u> <u>X</u> 246-42M	26		•	DSKM	N/A
	4'	45"	W <u>*</u> <u>X</u> 246-48M	27		•	DSKM	CLS, MAJ, GEN/BLK
4' H	*5'	62-1/2"	W <u>*</u> <u>X</u> 246-60M	34		•	DSKM	CLS, MAJ, GEN/BLK
	6'	71"	W <u>*</u> <u>X</u> 246-72M	37		•	DSKM	CLS, MAJ/BLK
	7'	79-3/4"	W <u>*</u> <u>X</u> 246-84	39	•		ardware Section	N/A
	8'	96-1/2"	W <u>*</u> X 246-96	46	•	for R	ecommendation	N/A
	*3-1/2'	36-1/2"	W <u>*</u> <u>X</u> 258-42M	31		•	DSKM	N/A
	4'	45"	W <u>*</u> <u>X</u> 258-48M	32		•	DSKM	CLS, MAJ, GEN/BLK
5' H	*5'	62-1/2"	W <u>*</u> <u>X</u> 258-60M	38		•	DSKM	CLS, MAJ/BLK
	6'	71"	W <u>*</u> <u>X</u> 258-72M	44		•	DSKM	N/A
	7'	79-3/4"	W <u>*</u> <u>X</u> 258-84	46	•		ardware Section	N/A
	8,	96-1/2"	W <u>*</u> <u>X</u> 258-96	55	•	for Recommendation		N/A

 $\underline{STYLE\ SELECTION} = \underline{*} \underline{X} = \underline{COLOR\ SELECTION}$ 

Single Swing Gate Hardware Kit Includes (DSKM): 2 – TruClose Mini-Multi Adjust Hinges (TCAMA1) 1 – LokkLatch Key-Lockable Gate Latch (LLAAB)  $\begin{array}{ll} \text{CLASSIC} = & \underline{\mathbf{C}} & \underline{\mathbf{B}} = \text{BLACK} \\ \text{MAJESTIC} = & \underline{\mathbf{M}} & \underline{\mathbf{N}} = \text{BRONZE} \end{array}$ 

GENESIS =  $\underline{\mathbf{G}}$ WARRIOR =  $\underline{\mathbf{W}}$ 

CRESCENT = L (3-1/2' & 5' OPENINGS NOT AVAILABLE)

GEMINI = N/A IN 4" AIR GAP

NOMINAL GATE OPENING	PICKET QUANTITY
3-1/2'	7
4'	9
5'	13
6'	15
7'	17 (18 IN CRESCENT)
8'	21

### AMERISTARFENCE, COM

1-888-333-3422 FAX: 1-877-926-3747

2-Rail (Double) (4" Air Gap)

CLASSIC





WARRIOR

CRESCENT

All Double Swing Gates include two (2) Gate Leafs.

All Double Swing Gates include hardware with the exception of 14' and 16'.

\* NOT AVAILABLE FOR 7' & 10' OPENINGS

1 XIII DOUDI	An Double Swing Gates include hardware with the ex					tion or	17	ant		
(NOMINAL) GATE HEIGHT	(NOMINAL) GATE OPENING	(ACTUAL) GATE LEAF WIDTH	ITEM NUMBER		GATE WEIGHT		HAI PLIED YES	RDWARE HDW KIT	STOCKING STYLE/COLOR	
GATE HEIGHT			XX/ s	£ %	224 04MD		NO	ILS	PART #	
	*7'	36-1/2"	W :			40				N/A
	8'	45"	W :			46		•	DDKM	N/A
3'Н	*10'	62-1/2"	W 2	<u>* X</u>	234-120MD	56		•	DDKM	N/A
	12'	71"	W <u>-</u>	<u>* X</u>	234-144MD	62		•	DDKM	N/A
	14'	79-3/4"	W 2	<u>* X</u>	234-168D	68	•		ardware Section	N/A
	16'	96-1/2"	W :	* <u>X</u>	234-192D	72	•	for R	ecommendation	N/A
	*7'	36-1/2"	W :	<u>* X</u>	240-84MD	44				N/A
	8'	45"	W :	* <u>X</u>	240-96MD	50		•	DDKM	N/A
3-1/2' H	*10'	62-1/2"	W -	* <u>X</u>	240-120MD	64		•	DDKM	N/A
	12'	71"	W	* <u>X</u>	240-144MD	70		•	DDKM	N/A
	14'	79-3/4"	W -	* <u>X</u>	240-168D	76	•	See Hardware Section		N/A
	16'	96-1/2"	W	* <u>X</u>	240-192D	82	•	for R	ecommendation	N/A
	*7'	36-1/2"	W -	* <u>X</u>	246-84MD	52				N/A
	8'	45"	W -	* <u>X</u>	246-96MD	56		•	DDKM	CLS, MAJ, GEN/BLK
4' H	*10'	62-1/2"	W -	* <u>X</u>	246-120MD	66		•	DDKM	CLS, MAJ, GEN/BLK
	12'	71"	W :	<u>* X</u>	246-144MD	76		•	DDKM	CLS, MAJ/BLK
	14'	79-3/4"	W :	* <u>X</u>	246-168D	84	•	See H	ardware Section	N/A
	16'	96-1/2"	W	<u>* X</u>	246-192D	92	•	for R	ecommendation	N/A
	*7'	36-1/2"	W :	<u>* X</u>	258-84MD	62				N/A
	8'	45"	W :	* <u>X</u>	258-96MD	66		•	DDKM	CLS, MAJ, GEN/BLK
5' H	*10'	62-1/2"	W :	* <u>X</u>	258-120MD	78		•	DDKM	CLS, MAJ/BLK
	12'	71"	W :	* <u>X</u>	258-144MD	90		•	DDKM	N/A
	14'	79-3/4"	W :	* <u>X</u>	258-168D	98	•	See H	ardware Section	N/A
	16'	96-1/2"	W	* <u>X</u>	258-192D	110	•		ecommendation	N/A

 $\underline{STYLE\ SELECTION} = \quad \underline{*} \quad \underline{X} = \underline{COLOR\ SELECTION}$ 

 $CLASSIC = \underline{C} \underline{B} = BLACK$ 

Double Swing Gate Hardware Kit Includes (DDKM):

4 – KwikFit Pivoting Hinge (KFP)

1 – LokkLatch Key-Lockable Gate Latch (LLAAB)

1 – Q-Bolt Cane Bolt (QB124)

 $\underline{\mathbf{M}} = \underline{\mathbf{M}} = \underline{\mathbf{$ 

 $GENESIS = \underline{G}$ 

WARRIOR =  $\underline{\mathbf{W}}$ 

CRESCENT =  $\underline{\mathbf{L}}$  (7' & 10' OPENINGS NOT AVAILABLE)

GEMINI = N/A IN 4" AIR GAP

NOMINAL GATE OPENING	PICKET QUANTITY
7'	7
8'	9
10'	13
12'	15
14'	17 (18 IN CRESCENT)
16'	21

For gate leaves more than 6 feet in width, gusset straps are welded in all four corners, an intermediate upright is added in the center of the leaf and truss cables are provided for added strength. Note: Custom gate leaf widths are available upon request, but would incur a 10% engineering charge based on the nearest larger standard gate leaf width.

Page 2-12 Effective: 04-15-11

#### **MONTAGE ATF®** SINGLE SWING GATES

## DAMERISTARFENCE...

1-888-333-3422 FAX: 1-877-926-3747

2-Rail (Single) (3" Air Gap)





All Single Swing Gates include hardware with the exception of 7' and 8'.

	avarmy.r.	com**		C + mm		HAI	RDWARE	ama ayyyya
(NOMINAL)	(NOMINAL)	(ACTUAL)	ITEM NUMBER	GATE		LIED	HDW KIT	STOCKING
GATE HEIGHT	GATE OPENING	GATE LEAF WIDTH		WEIGHT	NO	YES	PART #	STYLE/COLOR
	3-1/2'	36-1/2"	R <u>*</u> <u>X</u> 234-42M	19		•	DSKM	N/A
	4'	45"	R <u>*</u> <u>X</u> 234-48M	23		•	DSKM	N/A
3' Н	5'	62-1/2"	R <u>*</u> <u>X</u> 234-60M	29		•	DSKM	N/A
	6'	71"	R <u>*</u> <u>X</u> 234-72M	34		•	DSKM	N/A
	7'	79-3/4"	R <u>*</u> <u>X</u> 234-84	39	•	See Hardware Section		N/A
	8'	96-1/2"	R <u>*</u> <u>X</u> 234-96	42	•	for R	ecommendation	N/A
	3-1/2'	36-1/2"	R <u>*</u> <u>X</u> 240-42M	23		•	DSKM	N/A
	4'	45"	R <u>*</u> <u>X</u> 240-48M	26		•	DSKM	N/A
3-1/2' H	5'	62-1/2"	R <u>*</u> <u>X</u> 240-60M	33		•	DSKM	N/A
	6'	71"	R <u>*</u> <u>X</u> 240-72M	38		•	DSKM	N/A
	7'	79-3/4"	R <u>*</u> <u>X</u> 240-84	41	•		ardware Section	N/A
	8'	96-1/2"	R <u>*</u> <u>X</u> 240-96	45	•	for R	ecommendation	N/A
	3-1/2'	36-1/2"	R <u>*</u> <u>X</u> 246-42M	27		•	DSKM	N/A
	4'	45"	R <u>*</u> <u>X</u> 246-48M	30		•	DSKM	N/A
4' H	5'	62-1/2"	R <u>*</u> <u>X</u> 246-60M	36		•	DSKM	N/A
	6'	71"	R <u>*</u> <u>X</u> 246-72M	42		•	DSKM	N/A
	7'	79-3/4"	R <u>*</u> <u>X</u> 246-84	44	•	See H	ardware Section	N/A
	8'	96-1/2"	R <u>*</u> <u>X</u> 246-96	52	•	for R	ecommendation	N/A

 $\underline{STYLE\ SELECTION} = \quad \underline{*} \quad \underline{X} = \underline{COLOR\ SELECTION}$ 

Single Swing Gate Hardware Kit Includes (DSKM): 2 – TruClose Mini-Multi Adjust Hinges (TCAMA1)

1 - LokkLatch Key-Lockable Gate Latch (LLAAB)

 $MAJESTIC = \underline{\mathbf{M}} \quad \underline{\mathbf{B}} = BLACK$ GEMINI =  $\underline{\mathbf{H}}$   $\underline{\mathbf{N}}$  = BRONZE CLASSIC = N/A IN 3" AIR GAP GENESIS = N/A IN 3" AIR GAP WARRIOR = N/A IN 3" AIR GAP

CRESCENT = N/A IN 3" AIR GAP

NOMINAL GATE OPENING	PICKET QUANTITY
3-1/2'	9 (10 IN GEMINI)
4'	11 (12 IN GEMINI)
5'	16
6'	19 (18 IN GEMINI)
7'	21 (22 IN GEMINI)
8'	26

For gate leaves more than 6 feet in width, gusset straps are welded in all four corners, an intermediate upright is added in the center of the leaf and truss cables are provided for added strength. Note: Custom gate leaf widths are available upon request, but would incur a 10% engineering charge based on the nearest larger standard gate leaf width.

Effective: 04-15-11 Page 2-13

### AmeristanFence,

1-888-333-3422 FAX: 1-877-926-3747

2-Rail (Double) (3" Air Gap)

MAJESTIC

**GEMINI** 

All Double Swing Gates include two (2) Gate Leafs .

All Double Swing Gates include hardware with the exception of 14' and 16'.

(NOMINAL)	(NOMINAL)	(ACTUAL)	ITEM NUMBER	GATE			RDWARE	STOCKING
GATE HEIGHT	` ′	GATE LEAF WIDTH	TIEM NOMBER	WEIGHT		YES	HDW KIT PART #	STYLE/COLOR
GATE HEIGHT					NO			
	7'	36-1/2"	R <u>*</u> <u>X</u> 234-84MD	44		•	DDKM	N/A
3' H	8'	45"	R <u>*</u> <u>X</u> 234-96MD	48		•	DDKM	N/A
	10'	62-1/2"	R <u>*</u> <u>X</u> 234-120MD	60		•	DDKM	N/A
	12'	71"	R <u>*</u> <u>X</u> 234-144MD	70		•	DDKM	N/A
	14'	79-3/4"	R <u>*</u> <u>X</u> 234-168D	68	•	See H	ardware Section	N/A
	16'	96-1/2"	R <u>*</u> <u>X</u> 234-192D	80	•	for Recommendation		N/A
	7'	36-1/2"	R <u>*</u> <u>X</u> 240-84MD	48		•	DDKM	N/A
3-1/2' H	8'	45"	R <u>*</u> <u>X</u> 240-96MD	54		•	DDKM	N/A
	10'	62-1/2"	R <u>*</u> <u>X</u> 240-120MD	68		•	DDKM	N/A
	12'	71"	R <u>*</u> <u>X</u> 240-144MD	78		•	DDKM	N/A
	14'	79-3/4"	R <u>*</u> <u>X</u> 240-168D	78	•	See Hardware Section for Recommendation		N/A
	16'	96-1/2"	R <u>*</u> <u>X</u> 240-192D	90	•			N/A
	7'	36-1/2"	R <u>*</u> <u>X</u> 246-84MD	56		•	DDKM	N/A
4' H	8'	45"	R <u>*</u> <u>X</u> 246-96MD	62		•	DDKM	N/A
	10'	62-1/2"	R <u>*</u> <u>X</u> 246-120MD	74		•	DDKM	N/A
	12'	71"	R <u>*</u> <u>X</u> 246-144MD	86		•	DDKM	N/A
	14'	79-3/4"	R <u>*</u> <u>X</u> 246-168D	88	•	See Hardware Section for Recommendation		N/A
	16'	96-1/2"	R * X 246-192D	104	•			N/A

 $\underline{STYLE\ SELECTION} = \quad \underline{*} \quad \underline{X} = \underline{COLOR\ SELECTION}$ 

MAJESTIC =  $\underline{\mathbf{M}} \quad \underline{\mathbf{B}} = \mathrm{BLACK}$ 

Double Swing Gate Hardware Kit Includes (DDKM): 4 – KwikFit Pivoting Hinge (KFP) 1 – LokkLatch Key-Lockable Gate Latch (LLAAB)

1 – Q-Bolt Cane Bolt (QB124)

GEMINI =  $\underline{\mathbf{H}}$   $\underline{\mathbf{N}}$  = BRONZE CLASSIC = N/A IN 3" AIR GAP GENESIS = N/A IN 3" AIR GAP WARRIOR = N/A IN 3" AIR GAP CRESCENT = N/A IN 3" AIR GAP

NOMINAL GATE OPENING	PICKET QUANTITY
3-1/2'	9 (10 IN GEMINI)
4'	11 (12 IN GEMINI)
5'	16
6'	19 (18 IN GEMINI)
7'	21 (22 IN GEMINI)
8'	26

For gate leaves more than 6 feet in width, gusset straps are welded in all four corners, an intermediate upright is added in the center of the leaf and truss cables are provided for added strength Note: Custom gate leaf widths are available upon request, but would incur a 10% engineering charge based on the nearest larger standard gate leaf width.

> Effective: 04-15-11 Page 2-14

## MONTAGE ATF® SINGLE SWING GATES

### MAMERISTAR FENCE, CON

1-888-333-3422 FAX: 1-877-926-3747

## 2-Rail (Single Flush Bottom) (4" Air Gap)











All Single Swing Gates include hardware with the exception of 7' and 8'.

HARDWARE ITEM NUMBER (NOMINAL) (ACTUAL) (NOMINAL) GATE STOCKING SUPPLIED HDW KIT PART# GATE HEIGHT GATE OPENING GATE LEAF WIDTH WEIGHT STYLE/COLOR \*3-1/2\* 36-1/2" 234F-42M DSKM W 19 • N/A 4' 45" W 234F-48M 22 • DSKM N/A \*5' 3' H 62-1/2" W 234F-60M 27 • DSKM N/A 71" 6' W 234F-72M 30 DSKM • N/A 7' 79-3/4" W 234F-84 31 See Hardware Section N/A for Recommendation 8' 96-1/2" W 234F-96 36 • N/A \*3-1/2\* 36-1/2" W 240F-42M 22 DSKM N/A 4' 45" W 240F-48M • **DSKM** N/A 24 \*5" W • 3-1/2' H 62-1/2" 240F-60M 31 DSKM N/A 6' 71" W • 240F-72M 34 **DSKM** N/A 7 79-3/4" W 240F-84 35 See Hardware Section N/A for Recommendation • 8' 96-1/2" W 240F-96 41 N/A \*3-1/2\* 36-1/2" 246F-42M • **DSKM** 25 MAJ/BLK 4 45" W 246F-48M 27 • **DSKM** 4' H \*5' W • MAJ/BLK 62-1/2" 246F-60M 34 **DSKM** 71" 6'  $\mathbf{W}$ 246F-72M 37 • **DSKM** N/A 7' 39 79-3/4" W 246F-84 See Hardware Section N/A for Recommendation • 8' 96-1/2" W 246F-96 46 N/A 246F-42P \*3-1/2 36-1/2" W 25 DSKP N/A M 45" 246F-48P • DSKP MAJ/BLK 4' H W  $\mathbf{M}$ 27 (MAJESTIC \*5' 62-1/2" W 246F-60P 34 • DSKP MAJ/BLK M POOL ONLY) 6' 71" W  $\mathbf{M}$ 246F-72P 37 DSKP N/A X See Hardware Section 79-3/4" W M 246F-84 39 N/A for Recommendation 8' 96-1/2" W 246F-96 •  $\mathbf{M}$ 46 N/A \*3-1/2 36-1/2" W \* 258F-42M DSKM N/A 31 • 45" 4 W 258F-48M 32 • **DSKM** MAJ/BLK \*5° 5' H 62-1/2" W 258F-60M 38 DSKM N/A 6' 71"  $\mathbf{W}$ 258F-72M 44 • DSKM N/A X 7 79-3/4" W 258F-84 46 N/A

 $\underline{STYLE} \ \underline{SELECTION} = \underline{*} X = \underline{COLOR} \ \underline{SELECTION}$ 

Single Swing Gate Hardware Kit Includes (DSKM): 2 – TruClose Mini-Multi Adjust Hinges (TCAMA1) 1 – LokkLatch Key-Lockable Gate Latch (LLAAB)

8'

MAI) AAB) MAJESTIC =

96-1/2"

 $CLASSIC = \underline{C} \quad \underline{B} = BLACK$   $MAJESTIC = \underline{M} \quad \underline{N} = BRONZE$ 

GENESIS =  $\underline{\mathbf{G}}$ 

W

Single Swing Gate Hardware Kit Includes (DSKP): 2 – TruClose Mini-Multi Adjust Hinges (TCAMA1) 1 – MagnaLatch Top Pull Gate Latch (MLTPS2BGA)

WARRIOR =  $\underline{\mathbf{W}}$ 

CRESCENT =  $\underline{\mathbf{L}}$  (3-1/2' & 5' OPENINGS NOT AVAILABLE)

258F-96

GEMINI = N/A IN 4" AIR GAP

NOMINAL GATE OPENING	PICKET QUANTITY
3-1/2'	7
4'	9
5'	13
6'	15
7'	17 (CRESCENT)
8'	21

See Hardware Section for Recommendation

For gate leaves more than 6 feet in width, gusset straps are welded in all four corners, an intermediate upright is added in the center of the leaf and truss cables are provided for added strength. Note: Custom gate leaf widths are available upon request, but would incur a 10% engineering charge based on the nearest larger standard gate leaf width.

N/A

### AmeristanFence,

1-888-333-3422 FAX: 1-877-926-3747

2-Rail (Double Flush Bottom) (4" Air Gap)

CLASSIC

MAJESTIC



GENESIS



WARRIOR



CRESCENT



All Double Swing Gates include two (2) Gate Leafs.

All Double Swing Gates include hardware with the exception of 14' and 16'.

\* NOT AVAILABLE FOR 7' & 10' OPENINGS

(NOMINAL)	(NOMINAL)	(ACTUAL)	ITEM NUMBER	GATE	GUIDE	HAI	RDWARE	STOCKING
GATE HEIGHT	` ′	GATE LEAF WIDTH		WEIGHT	_	YES	HDW KIT PART #	STYLE/COLOR
GATE HEIGHT	*7'	36-1/2"	W * X 234F-84MD	40	110	•	DDKM	N/A
	8,	45"	W * X 234F-96MD	46		•	DDKM	N/A
3' Н	*10'	62-1/2"	W * X 234F-120MD	56		•	DDKM	N/A
	12'	71"	W <u>* X</u> 234F-144MD	62		•	DDKM	N/A
	14'	79-3/4"	W * X 234F-168D	68	•	See H	ardware Section	N/A
	16'	96-1/2"	W <u>* X</u> 234F-192D	72	•		ecommendation	N/A
	*7'	36-1/2"	W <u>* X</u> 240F-84MD	44		•	DDKM	N/A
	8'	45"	W <u>*</u> <u>X</u> 240F-96MD	50		•	DDKM	N/A
3-1/2' H	*10'	62-1/2"	W <u>*</u> <u>X</u> 240F-120MD	64		•	DDKM	N/A
	12'	71"	W <u>*</u> <u>X</u> 240F-144MD	70		•	DDKM	N/A
	14'	79-3/4"	W <u>*</u> <u>X</u> 240F-168D	76	•	See Hardware Section		N/A
	16'	96-1/2"	W <u>*</u> <u>X</u> 240F-192D	82	•	for R	ecommendation	N/A
	*7'	36-1/2"	W <u>*</u> <u>X</u> 246F-84MD	52		•	DDKM	N/A
	8'	45"	W <u>*</u> <u>X</u> 246F-96MD	56		•	DDKM	MAJ/BLK
4' H	*10'	62-1/2"	W <u>*</u> <u>X</u> 246F-120MD	66		•	DDKM	MAJ/BLK
	12'	71"	W <u>*</u> <u>X</u> 246F-144MD	76		•	DDKM	N/A
	14'	79-3/4"	W <u>*</u> <u>X</u> 246F-168D	84	•	See H	ardware Section	N/A
	16'	96-1/2"	W <u>*</u> <u>X</u> 246F-192D	92	•	for Recommendation		N/A
	*7'	36-1/2"	W <u>*</u> <u>X</u> 258F-84MD	62		•	DDKM	N/A
	8'	45"	W <u>*</u> <u>X</u> 258F-96MD	66		•	DDKM	MAJ/BLK
5' H	*10'	62-1/2"	W <u>*</u> <u>X</u> 258F-120MD	78		•	DDKM	N/A
	12'	71"	W <u>*</u> <u>X</u> 258F-144MD	90		•	DDKM	N/A
	14'	79-3/4"	W <u>*</u> <u>X</u> 258F-168D	98	•	See H	ardware Section	N/A
	16'	96-1/2"	W <u>*</u> <u>X</u> 258F-192D	110	•	for R	ecommendation	N/A

 $\underline{\mathbf{X}} = \underline{\mathbf{COLOR}} \ \underline{\mathbf{SELECTION}}$ STYLE SELECTION =

> <u>C</u> CLASSIC =  $\mathbf{B} = \mathbf{BLACK}$

Double Swing Gate Hardware Kit Includes (DDKM): MAJESTIC =  $\underline{\mathbf{M}}$   $\underline{\mathbf{N}}$  = BRONZE

4 – KwikFit Pivoting Hinge (KFP) 1 – LokkLatch Key-Lockable Gate Latch (LLAAB) 1 – Q-Bolt Cane Bolt (QB124)

GENESIS =  $\mathbf{G}$ 

WARRIOR =

L (7' & 10' OPENINGS NOT AVAILABLE) CRESCENT =

GEMINI = N/A IN 4" AIR GAP

NOMINAL GATE OPENING	PICKET QUANTITY
3-1/2'	7
4'	9
5'	13
6'	15
7'	17 (CRESCENT)
8'	21

For gate leaves more than 6 feet in width, gusset straps are welded in all four corners, an intermediate upright is added in the center of the leaf and truss cables are provided for added strength Note: Custom gate leaf widths are available upon request, but would incur a 10% engineering charge based on the nearest larger standard gate leaf width.

> Effective: 04-15-11 Page 2-16

#### **MONTAGE ATF®** SINGLE SWING GATES

## DAMERISTARFENCE...

1-888-333-3422 FAX: 1-877-926-3747

#### 2-Rail (Single Flush Bottom) (3" Air Gap)

MAJESTIC





All Single Swing Gates include hardware with the exception of 7' and 8'.

			lardware with the exception of 7				RDWARE	
(NOMINAL)	(NOMINAL)	(ACTUAL)	ITEM NUMBER	GATE	SUPF	LIED	HDW KIT	STOCKING
GATE HEIGHT	GATE OPENING	GATE LEAF WIDTH		WEIGHT	NO	YES	PART #	STYLE/COLOR
	3-1/2'	36-1/2"	R <u>*</u> <u>X</u> 234F-42M	19		•	DSKM	N/A
	4'	45"	R <u>*</u> <u>X</u> 234F-48M	23		•	DSKM	N/A
3' Н	5'	62-1/2"	R <u>*</u> <u>X</u> 234F-60M	29		•	DSKM	N/A
	6'	71"	R <u>*</u> <u>X</u> 234F-72M	34		•	DSKM	N/A
	7'	79-3/4"	R <u>*</u> <u>X</u> 234F-84	39	•		ardware Section	N/A
	8'	96-1/2"	R <u>*</u> <u>X</u> 234F-96	42	•	for R	ecommendation	N/A
	3-1/2'	36-1/2"	R <u>*</u> <u>X</u> 240F-42M	23		•	DSKM	N/A
	4'	45"	R <u>*</u> <u>X</u> 240F-48M	26		•	DSKM	N/A
3-1/2' H	5'	62-1/2"	R <u>*</u> <u>X</u> 240F-60M	33		•	DSKM	N/A
	6'	71"	R <u>*</u> <u>X</u> 240F-72M	38		•	DSKM	N/A
	7'	79-3/4"	R <u>*</u> <u>X</u> 240F-84	41	•		ardware Section	N/A
	8'	96-1/2"	R <u>* X 240F-96</u>	45	•	for R	ecommendation	N/A
	3-1/2'	36-1/2"	R <u>*</u> <u>X</u> 246F-42M	28		•	DSKM	N/A
	4'	45"	R <u>*</u> <u>X</u> 246F-48M	31		•	DSKM	N/A
4' H	5'	62-1/2"	R <u>*</u> <u>X</u> 246F-60M	37		•	DSKM	N/A
	6'	71"	R <u>*</u> <u>X</u> 246F-72M	43		•	DSKM	N/A
	7'	79-3/4"	R <u>*</u> <u>X</u> 246F-84	44	•		ardware Section	N/A
	8'	96-1/2"	R * X 246F-96	52	•	for Recommendation		N/A
	3-1/2'	36-1/2"	R M <u>X</u> 246F-42P	28		•	DSKP	N/A
4' H	4'	45"	R M <u>X</u> 246F-48P	31		•	DSKP	N/A
(MAJESTIC	5'	62-1/2"	R M <u>X</u> 246F-60P	37		•	DSKP	N/A
POOL ONLY)	6'	71"	R M <u>X</u> 246F-72P	43		•	DSKP	N/A
	7'	79-3/4"	R M <u>X</u> 246F-84	44	•	See H	ardware Section	N/A
	8'	96-1/2"	R M <u>X</u> 246F-96	52	•	for R	ecommendation	N/A
	3-1/2'	36-1/2"	R <u>*</u> <u>X</u> 258F-42M	33		•	DSKM	N/A
	4'	45"	R <u>*</u> <u>X</u> 258F-48M	36		•	DSKM	N/A
	5'	62-1/2"	R <u>*</u> <u>X</u> 258F-60M	43		•	DSKM	N/A
5' H	6'	71"	R <u>*</u> <u>X</u> 258F-72M	51		•	DSKM	N/A
	7'	79-3/4"	R <u>*</u> <u>X</u> 258F-84	55	•	See H	ardware Section	N/A
	8'	96-1/2"	R <u>*</u> <u>X</u> 258F-96	65	•			N/A

STYLE SELECTION =  $\underline{\mathbf{X}} = \underline{\mathbf{COLOR}} \ \underline{\mathbf{SELECTION}}$ 

Single Swing Gate Hardware Kit Includes (DSKM): 2 – TruClose Mini-Multi Adjust Hinges (TCAMA1) 1 – LokkLatch Key-Lockable Gate Latch (LLAAB)

Single Swing Gate Hardware Kit Includes (DSKP): 2 – TruClose Mini-Multi Adjust Hinges (TCAMA1) 1 – MagnaLatch Top Pull Gate Latch (MLTPS2BGA)

MAJESTIC =  $\underline{\mathbf{M}} \quad \underline{\mathbf{B}} = \mathrm{BLACK}$ GEMINI =  $\underline{\mathbf{H}} \quad \underline{\mathbf{N}} = \text{BRONZE}$ CLASSIC = N/A IN 3" AIR GAP

GENESIS = N/A IN 3" AIR GAP

WARRIOR = N/A IN 3" AIR GAP CRESCENT = N/A IN 3" AIR GAP

NOMINAL GATE OPENING	PICKET QUANTITY
3-1/2'	9 (10 IN GEMINI)
4'	11 (12 IN GEMINI)
5'	16
6'	19 (18 IN GEMINI)
7'	21 (22 IN GEMINI)
8'	26

#### DAMERISTAR PENCE, CON

1-888-333-3422 FAX: 1-877-926-3747

2-Rail (Double Flush Bottom) (3" Air Gap)

MAJESTIC

**GEMINI** 





All Double Swing Gates include two (2) Gate Leafs.
All Double Swing Gates include hardware with the exception of 14' and 16'.

(NOMINAL) GATE HEIGHT	(NOMINAL)	(ACTUAL) GATE LEAF WIDTH	ITEM NUMBER	GATE WEIGHT	_	LIED	RDWARE HDW KIT PART #	STOCKING STYLE/COLOR
	7'	36-1/2"	R * X 234F-84MD	44	110	•	DDKM	N/A
	8'	45"	R * X 234F-96MD	48		•	DDKM	N/A
3' H	10'	62-1/2"	R * X 234F-120MD	60		•	DDKM	N/A
	12'	71"	R * X 234F-144MD	70		•	DDKM	N/A
	14'	79-3/4"	R <u>*</u> <u>X</u> 234F-168D	68	•	See H	ardware Section	N/A
	16'	96-1/2"	R * X 234F-192D	80	•	for R	ecommendation	N/A
	7'	36-1/2"	R <u>*</u> <u>X</u> 240F-84MD	48		•	DDKM	N/A
	8'	45"	R <u>* X</u> 240F-96MD	54		•	DDKM	N/A
3-1/2' H	10'	62-1/2"	R <u>*</u> <u>X</u> 240F-120MD	68		•	DDKM	N/A
	12'	71"	R <u>*</u> <u>X</u> 240F-144MD	78		•	DDKM	N/A
	14'	79-3/4"	R <u>*</u> <u>X</u> 240F-168D	78	•		ardware Section	N/A
	16'	96-1/2"	R * X 240F-192D	90	•	for R	ecommendation	N/A
	7'	36-1/2"	R <u>*</u> <u>X</u> 246F-84MD	56		•	DDKM	N/A
	8'	45"	R <u>*</u> <u>X</u> 246F-96MD	62		•	DDKM	N/A
4' H	10'	62-1/2"	R <u>*</u> <u>X</u> 246F-120MD	74		•	DDKM	N/A
	12'	71"	R <u>*</u> <u>X</u> 246F-144MD	86		•	DDKM	N/A
	14'	79-3/4"	R <u>*</u> <u>X</u> 246F-168D	88	•		ardware Section	N/A
	16'	96-1/2"	R * X 246F-192D	104	•	for R	ecommendation	N/A
	7'	36-1/2"	R <u>*</u> <u>X</u> 258F-84MD	68		•	DDKM	N/A
	8'	45"	R <u>*</u> <u>X</u> 258F-96MD	74		•	DDKM	N/A
5' H	10'	62-1/2"	R <u>*</u> <u>X</u> 258F-144MD	88		•	DDKM	N/A
	12'	71"	R <u>*</u> <u>X</u> 258F-72MD	104		•	DDKM	N/A
	14'	79-3/4"	R <u>*</u> <u>X</u> 258F-168D	106	•		ardware Section	N/A
	16'	96-1/2"	R * X 258F-192D	126	•	for R	ecommendation	N/A

STYLE SELECTION =  $\underline{*}$   $\underline{X} = \underline{COLOR\ SELECTION}$ 

 $MAJESTIC = \underline{M} \underline{B} = BLACK$ 

Double Swing Gate Hardware Kit Includes (DDKM): 4 – KwikFit Pivoting Hinge (KFP) 1 – LokkLatch Key-Lockable Gate Latch (LLAAB)

1 – Q-Bolt Cane Bolt (QB124)

GEMINI =  $\underline{\mathbf{H}}$   $\underline{\mathbf{N}}$  = BRONZE CLASSIC = N/A IN 3" AIR GAP GENESIS = N/A IN 3" AIR GAP WARRIOR = N/A IN 3" AIR GAP

CRESCENT = N/A IN 3" AIR GAP

NOMINAL GATE OPENING	PICKET QUANTITY
3-1/2'	9 (10 IN GEMINI)
4'	11 (12 IN GEMINI)
5'	16
6'	19 (18 IN GEMINI)
7'	21 (22 IN GEMINI)
8'	26

#### **MONTAGE ATF® SINGLE SWING GATES**

## MAMERISTARFENCE...

1-888-333-3422 FAX: 1-877-926-3747









\* NOT AVAILABLE FOR 3-1/2' & 5' OPENINGS CRESCENT

All Single Swing Gates include hardware with the exception of 7' and 8'.

All Shigle Swing Gates include hardware with the exception of 7			HARDWARE					
(NOMINAL)	(NOMINAL)	(ACTUAL)	ITEM NUMBER GATE			LIED	HDW KIT	STOCKING
GATE HEIGHT	GATE OPENING	GATE LEAF WIDTH		WEIGHT	_	YES	PART #	STYLE/COLOR
	*3-1/2'	36-1/2"	W <u>*</u> <u>X</u> 334-42M	21		•	DSKM	N/A
	4'	45"	W <u>*</u> <u>X</u> 334-48M	24		•	DSKM	N/A
3' Н	*5'	62-1/2"	W <u>*</u> <u>X</u> 334-60M	31		•	DSKM	N/A
	6'	71"	W <u>*</u> <u>X</u> 334-72M	34		•	DSKM	N/A
	7'	79-3/4"	W <u>*</u> <u>X</u> 334-84	36	•		ardware Section	N/A
	8'	96-1/2"	W <u>*</u> <u>X</u> 334-96	42	•	for R	ecommendation	N/A
	*3-1/2'	36-1/2"	W <u>*</u> <u>X</u> 340-42M	23		•	DSKM	N/A
	4'	45"	W <u>*</u> <u>X</u> 340-48M	27		•	DSKM	N/A
3-1/2' H	*5'	62-1/2"	W <u>*</u> <u>X</u> 340-60M	34		•	DSKM	N/A
	6'	71"	W <u>*</u> <u>X</u> 340-72M	38		•	DSKM	N/A
	7'	79-3/4"	W <u>*</u> <u>X</u> 340-84	39	•		ardware Section	N/A
	8'	96-1/2"	W <u>*</u> <u>X</u> 340-96	47	•	for R	ecommendation '	N/A
	*3-1/2'	36-1/2"	W <u>*</u> <u>X</u> 346-42M	28		•	DSKM	MAJ/BLK
	4'	45"	W <u>*</u> <u>X</u> 346-48M	30		•	DSKM	CLS, MAJ, GEN/BLK
4' H	*5'	62-1/2"	W <u>*</u> <u>X</u> 346-60M	38		•	DSKM	CLS, MAJ, GEN/BLK
	6'	71"	W <u>*</u> <u>X</u> 346-72M	42		•	DSKM	CLS, MAJ/BLK
	7'	79-3/4"	W <u>*</u> <u>X</u> 346-84	44	•		ardware Section	N/A
	8'	96-1/2"	W <u>*</u> <u>X</u> 346-96	52	•	for R	ecommendation	N/A
	*3-1/2'	36-1/2"	W <u>*</u> <u>X</u> 358-42M	32		•	DSKM	N/A
	4'	45"	W <u>*</u> <u>X</u> 358-48M	35		•	DSKM	CLS, MAJ, GEN/BLK
5' H	*5'	62-1/2"	W <u>*</u> <u>X</u> 358-60M	44		•	DSKM	CLS, MAJ, GEN/BLK
	6'	71"	W <u>*</u> <u>X</u> 358-72M	49		•	DSKM	CLS/BLK
	7'	79-3/4"	W <u>*</u> <u>X</u> 358-84	51	•	See Hardware Section		N/A
	8'	96-1/2"	W <u>*</u> <u>X</u> 358-96	61	•	for Recommendation		N/A
	*3-1/2'	36-1/2"	W <u>*</u> <u>X</u> 370-42M	37		•	DSKM	N/A
	4'	45"	W <u>*</u> <u>X</u> 370-48M	40		•	DSKM	CLS, MAJ, GEN/BLK
6' H	*5'	62-1/2"	W <u>*</u> <u>X</u> 370-60M	50		•	DSKM	CLS, MAJ/BLK
	6'	71"	W <u>*</u> <u>X</u> 370-72M	56		•	DSKM	CLS, MAJ/BLK
	7'	79-3/4"	W <u>*</u> <u>X</u> 370-84	59	•		ardware Section	N/A
	8'	96-1/2"	W <u>*</u> <u>X</u> 370-96	70	•	for R	ecommendation	N/A

 $\underline{\textbf{STYLE SELECTION}} =$  $\underline{\mathbf{X}} = \underline{\mathbf{COLOR}}$  SELECTION

Single Swing Gate Hardware Kit Includes (DSKM): 2 – TruClose Mini-Multi Adjust Hinges (TCAMA1) 1 – LokkLatch Key-Lockable Gate Latch (LLAAB)

CLASSIC =  $\underline{\mathbf{C}}$  $\mathbf{B} = \mathbf{BLACK}$ MAJESTIC = GENESIS =

WARRIOR =

 $\underline{\mathbf{M}} \quad \underline{\mathbf{N}} = \text{BRONZE}$  $\mathbf{G}$ 

<u>L</u> (3-1/2' & 5' OPENINGS NOT AVAILABLE) CRESCENT = GEMINI = N/A IN 4" AIR GAP

NOMINAL GATE OPENING	PICKET QUANTITY
3-1/2'	7
4'	9
5'	13
6'	15
7'	17 (18 IN CRESCENT)
8'	21

### OAMERISTARFENCE, CON

1-888-333-3422 FAX: 1-877-926-3747

3-Rail (Double) (4" Air Gap)

CLASSIC

MAJESTIC

GENESIS

WARRIOR

FOR 7' & 10' OPENINGS CRESCENT

\* NOT AVAILABLE

All Double Swing Gates include two (2) Gate Leafs.

All Double Swing Gates include hardware with the exception of 14' and 16'.

(NOMINAL)	(NOMINAL)	(ACTUAL)	ITEM NUMBER	GATE		HAI LIED	RDWARE	STOCKING
GATE HEIGHT	GATE OPENING	GATE LEAF WIDTH		WEIGHT		YES	HDW KIT PART #	STYLE/COLOR
	*7'	36-1/2"	W <u>*</u> <u>X</u> 334-84MD	44		•		N/A
	8'	45"	W <u>*</u> <u>X</u> 334-96MD	50		•	DDKM	N/A
3' Н	*10'	62-1/2"	W <u>*</u> <u>X</u> 334-120MD	64		•	DDKM	N/A
	12'	71"	W <u>*</u> <u>X</u> 334-144MD	70		•	DDKM	N/A
	14'	79-3/4"	W <u>*</u> <u>X</u> 334-168D	72	•	See H	ardware Section	N/A
	16'	96-1/2"	W <u>*</u> <u>X</u> 334-192D	84	•	for R	ecommendation	N/A
	*7'	36-1/2"	W <u>*</u> <u>X</u> 340-84MD	48		•		N/A
	8'	45"	W <u>*</u> <u>X</u> 340-96MD	56		•	DDKM	N/A
3-1/2' H	*10'	62-1/2"	W <u>*</u> <u>X</u> 340-120MD	66		•	DDKM	N/A
	12'	71"	W <u>*</u> <u>X</u> 340-144MD	78		•	DDKM	N/A
	14'	79-3/4"	W <u>*</u> <u>X</u> 340-168D	80	•		ardware Section	N/A
	16'	96-1/2"	W <u>*</u> <u>X</u> 340-192D	94	•	for R	ecommendation	N/A
	*7'	36-1/2"	W <u>*</u> <u>X</u> 346-84MD	56		•		MAJ/BLK
	8'	45"	W <u>*</u> <u>X</u> 346-96MD	62		•	DDKM	CLS, MAJ, GEN/BLK
4' H	*10'	62-1/2"	W <u>*</u> <u>X</u> 346-120MD	70		•	DDKM	CLS, MAJ, GEN/BLK
	12'	71"	W <u>*</u> <u>X</u> 346-144MD	86		•	DDKM	CLS, MAJ/BLK
	14'	79-3/4"	W <u>*</u> <u>X</u> 346-168D	88	•		ardware Section	N/A
	16'	96-1/2"	W <u>*</u> <u>X</u> 346-192D	104	•	for R	ecommendation	N/A
	*7'	36-1/2"	W <u>*</u> <u>X</u> 358-84MD	66		•		N/A
	8'	45"	W <u>*</u> <u>X</u> 358-96MD	72		•	DDKM	CLS, MAJ, GEN/BLK
5' H	*10'	62-1/2"	W <u>*</u> <u>X</u> 358-120MD	82		•	DDKM	CLS, MAJ, GEN/BLK
	12'	71"	W <u>*</u> <u>X</u> 358-144MD	100		•	DDKM	CLS/BLK
	14'	79-3/4"	W <u>*</u> <u>X</u> 358-168D	102	•		ardware Section	N/A
	16'	96-1/2"	W <u>*</u> <u>X</u> 358-192D	122	•	for R	ecommendation	N/A
	*7'	36-1/2"	W <u>*</u> <u>X</u> 370-84MD	76		•		N/A
	8'	45"	W <u>*</u> <u>X</u> 370-96MD	82		•	DDKM	CLS, MAJ, GEN/BLK
6' H	*10'	62-1/2"	W <u>*</u> <u>X</u> 370-120MD	94		•	DDKM	CLS, MAJ/BLK
	12'	71"	W <u>*</u> <u>X</u> 370-144MD	114		•	DDKM	CLS, MAJ/BLK
	14'	79-3/4"	W <u>*</u> <u>X</u> 370-168D	118	•		ardware Section	N/A
	16'	96-1/2"	W <u>*</u> <u>X</u> 370-192D	140	•	for R	ecommendation	N/A

X = COLOR SELECTION**STYLE SELECTION** =

> CLASSIC =  $\mathbf{B} = BLACK$

Double Swing Gate Hardware Kit Includes (DDKM):

MAJESTIC =  $\underline{\mathbf{M}}$   $\underline{\mathbf{N}}$  = BRONZE GENESIS =

4 – KwikFit Pivoting Hinge (KFP) 1 – LokkLatch Key-Lockable Gate Latch (LLAAB) 1 – Q-Bolt Cane Bolt (QB124)

WARRIOR =  $\mathbf{W}$  17 (18 IN CRESCENT)

NOMINAL GATE OPENING

3-1/2

PICKET QUANTITY

<u>L</u> (7' & 10' OPENINGS NOT AVAILABLE) CRESCENT = GEMINI = N/A IN 4" AIR GAP

#### **MONTAGE ATF® SINGLE SWING GATES**

## DAMERISTARFENCE...

1-888-333-3422 FAX: 1-877-926-3747





3-Rail (Single) (3" Air Gap)



**GEMINI** 

All Single Swing Gates include hardware with the exception of 7' and 8'.

7th Single	Swing Gates	include nardy	vare with the except	on or 7	an	uo	•	
(NOMINAL)	(NOMINAL)	(ACTUAL)	ITEM NUMBER	GATE	HARDWARE SUPPLIED HDW KIT			STOCKING
GATE HEIGHT	GATE OPENING	GATE LEAF WIDTH		WEIGHT		YES	PART#	STYLE/COLOR
	3-1/2'	36-1/2"	R <u>*</u> <u>X</u> 334-42M	23		•	DSKM	N/A
	4'	45"	R <u>* X</u> 334-48M	26		•	DSKM	N/A
3' Н	5'	62-1/2"	R <u>* X</u> 334-60M	33		•	DSKM	N/A
	6'	71"	R <u>*</u> <u>X</u> 334-72M	38		•	DSKM	N/A
	7'	79-3/4"	R <u>*</u> <u>X</u> 334-84	39	•	See H	ardware Section	N/A
	8'	96-1/2"	R <u>*</u> <u>X</u> 334-96	46	•		ecommendation	N/A
	3-1/2'	36-1/2"	R <u>*</u> <u>X</u> 340-42M	25		•	DSKM	N/A
	4'	45"	R <u>*</u> <u>X</u> 340-48M	29		•	DSKM	N/A
3-1/2' H	5'	62-1/2"	R <u>*</u> <u>X</u> 340-60M	36		•	DSKM	N/A
	6'	71"	R <u>*</u> <u>X</u> 340-72M	42		•	DSKM	N/A
	7'	79-3/4"	R <u>*</u> <u>X</u> 340-84	44	•		ardware Section	N/A
	8'	96-1/2"	R <u>*</u> <u>X</u> 340-96	51	•	for R	ecommendation	N/A
	3-1/2'	36-1/2"	R <u>*</u> <u>X</u> 346-42M	30		•	DSKM	N/A
	4'	45"	R <u>*</u> <u>X</u> 346-48M	33		•	DSKM	CLS, MAJ/BLK
4' H	5'	62-1/2"	R <u>*</u> <u>X</u> 346-60M	39		•	DSKM	N/A
	6'	71"	R <u>*</u> <u>X</u> 346-72M	47		•	DSKM	N/A
	7'	79-3/4"	R <u>*</u> <u>X</u> 346-84	49	•		ardware Section	N/A
	8'	96-1/2"	R <u>*</u> <u>X</u> 346-96	58	•	for R	ecommendation	N/A
	3-1/2'	36-1/2"	R <u>*</u> <u>X</u> 358-42M	35		•	DSKM	N/A
	4'	45"	R <u>*</u> <u>X</u> 358-48M	39		•	DSKM	N/A
5' H	5'	62-1/2"	R <u>*</u> <u>X</u> 358-60M	46		•	DSKM	N/A
	6'	71"	R <u>*</u> <u>X</u> 358-72M	55		•	DSKM	N/A
	7'	79-3/4"	R <u>*</u> <u>X</u> 358-84	58	•		ardware Section	N/A
	8'	96-1/2"	R <u>*</u> <u>X</u> 358-96	69	·	for R	ecommendation	N/A
	3-1/2'	36-1/2"	R <u>*</u> <u>X</u> 370-42M	40		•	DSKM	N/A
	4'	45"	R <u>*</u> <u>X</u> 370-48M	45		•	DSKM	N/A
6' H	5'	62-1/2"	R <u>*</u> <u>X</u> 370-60M	53		•	DSKM	N/A
	6'	71"	R <u>*</u> <u>X</u> 370-72M	63		•	DSKM	N/A
	7'	79-3/4"	R <u>*</u> <u>X</u> 370-84	67	•		ardware Section	N/A
	8'	96-1/2"	R <u>*</u> <u>X</u> 370-96	79	•	for Recommendation		N/A

 $\underline{STYLE\ SELECTION} =$ 

 $\underline{\mathbf{X}} = \frac{\mathbf{COLOR\ SELECTION}}{\mathbf{B}} = \frac{\mathbf{BLACK}}{\mathbf{BLACK}}$ CLASSIC =  $MAJESTIC = \underline{\mathbf{M}}$  $\underline{\mathbf{N}} = BRONZE$ 

Single Swing Gate Hardware Kit Includes (DSKM): 2 – TruClose Mini-Multi Adjust Hinges (TCAMA1) 1 – LokkLatch Key-Lockable Gate Latch (LLAAB)

GENESIS =  $\underline{\mathbf{G}}$ GEMINI = <u>H</u> WARRIOR =

N/A IN 3" AIR GAP CRESCENT = N/A IN 3" AIR GAP

NOMINAL GATE OPENING	PICKET QUANTITY
3-1/2'	9 (10 IN GEMINI)
4'	11 (12 IN GEMINI)
5'	16
6'	19 (18 IN GEMINI)
7'	21 (22 IN GEMINI)
o,	26

### AmeristanFence,

1-888-333-3422 FAX: 1-877-926-3747

3-Rail (Double) (3" Air Gap)

CLASSIC

MAJESTIC

GENESIS

**GEMINI** 







All Double Swing Gates include two (2) Gate Leafs.

All Double Swing Gates include hardware with the exception of 14' and 16'.

(NOMINAL)	(NOMINAL)	(ACTUAL)	ITEM NUMBER	GATE			RDWARE	STOCKING
GATE HEIGHT	GATE OPENING	GATE LEAF WIDTH		WEIGHT	NO	YES	HDW KIT PART #	STYLE/COLOR
	7'	36-1/2"	R <u>* X</u> 334-84MD	48		•	DDKM	N/A
	8'	45"	R <u>* X</u> 334-96MD	54		•	DDKM	N/A
3' Н	10'	62-1/2"	R <u>* X</u> 334-120MD	68		•	DDKM	N/A
	12'	71"	R <u>*</u> <u>X</u> 334-144MD	78		•	DDKM	N/A
	14'	79-3/4"	R <u>* X</u> 334-168D	80	•	Soo H	ardware Section	N/A
	16'	96-1/2"	R <u>* X</u> 334-192D	92	•		ecommendation	N/A
	7'	36-1/2"	R <u>*</u> <u>X</u> 340-84MD	52		•	DDKM	N/A
	8'	45"	R <u>*</u> <u>X</u> 340-96MD	60		•	DDKM	N/A
3-1/2' H	10'	62-1/2"	R <u>*</u> <u>X</u> 340-120MD	74		•	DDKM	N/A
	12'	71"	R <u>*</u> <u>X</u> 340-144MD	86		•	DDKM	N/A
	14'	79-3/4"	R <u>*</u> <u>X</u> 340-168D	88	•	See H	ardware Section	N/A
	16'	96-1/2"	R <u>*</u> <u>X</u> 340-192D	102	•	for R	ecommendation	N/A
	7'	36-1/2"	R <u>*</u> <u>X</u> 346-84MD	62		•	DDKM	N/A
	8'	45"	R <u>*</u> <u>X</u> 346-96MD	68		•	DDKM	CLS, MAJ/BLK
4' H	10'	62-1/2"	R <u>*</u> <u>X</u> 346-120MD	80		•	DDKM	N/A
	12'	71"	R <u>*</u> <u>X</u> 346-144MD	96		•	DDKM	N/A
	14'	79-3/4"	R <u>*</u> <u>X</u> 346-168D	98	•	See H	ardware Section	N/A
	16'	96-1/2"	R <u>* X</u> 346-192D	116	•	for R	ecommendation	N/A
	7'	36-1/2"	R <u>*</u> <u>X</u> 358-84MD	72		•	DDKM	N/A
	8'	45"	R <u>*</u> <u>X</u> 358-96MD	80		•	DDKM	N/A
5' H	10'	62-1/2"	R <u>*</u> <u>X</u> 358-120MD	94		•	DDKM	N/A
	12'	71"	R <u>*</u> <u>X</u> 358-144MD	112		•	DDKM	N/A
	14'	79-3/4"	R <u>*</u> <u>X</u> 358-168D	116	•		ardware Section	N/A
	16'	96-1/2"	R <u>*</u> <u>X</u> 358-192D	138	•	for R	ecommendation	N/A
	7'	36-1/2"	R <u>*</u> <u>X</u> 370-84MD	82		•	DDKM	N/A
	8'	45"	R <u>*</u> <u>X</u> 370-96MD	92		•	DDKM	N/A
6' H	10'	62-1/2"	R <u>*</u> <u>X</u> 370-120MD	108		•	DDKM	N/A
	12'	71"	R <u>*</u> <u>X</u> 370-144MD	130		•	DDKM	N/A
	14'	79-3/4"	R <u>*</u> <u>X</u> 370-168D	134	•		ardware Section	N/A
	16'	96-1/2"	R <u>*</u> <u>X</u> 370-192D	158	•	for R	ecommendation	N/A

**STYLE SELECTION** =  $\underline{\mathbf{X}} = \underline{\mathbf{COLOR}}$ 

CLASSIC =  $\mathbf{\underline{B}} = \overline{\mathrm{BLACK}}$ 

Double Swing Gate Hardware Kit Includes (DDKM):

4 – KwikFit Pivoting Hinge (KFP)

1 – LokkLatch Key-Lockable Gate Latch (LLAAB)

1 – Q-Bolt Cane Bolt (QB124)

MAJESTIC =  $\underline{\mathbf{N}} = BRONZE$  $\mathbf{M}$ 

GENESIS =  $\underline{\mathbf{G}}$ 

GEMINI =  $\mathbf{H}$ 

WARRIOR = N/A IN 3" AIR GAP CRESCENT = N/A IN 3" AIR GAP

NOMINAL GATE OPENING	PICKET QUANTITY
3-1/2'	9 (10 IN GEMINI)
4'	11 (12 IN GEMINI)
5'	16
6'	19 (18 IN GEMINI)
7'	21 (22 IN GEMINI)
g,	26

For gate leaves more than 6 feet in width, gusset straps are welded in all four corners, an intermediate upright is added in the center of the leaf and truss cables are provided for added strength. Note: Custom gate leaf widths are available upon request, but would incur a 10% engineering charge based on the nearest larger standard gate leaf width.

> Effective: 04-15-11 Page 2-22

## MONTAGE ATF® SINGLE SWING GATES

CLASSIC

### DAMERISTARFENCE.

1-888-333-3422 FAX: 1-877-926-3747

3-Rail (Single Flush Bottom) (4" Air Gap)

(4" AI GENE

GENESIS

FOR 3-1/2' & 5' OPENINGS
WARRIOR CRESCENT

CRESCENT

\* NOT AVAILABLE

All Single Swing Gates include hardware with the exception of 7' and 8'.

MAJESTIC

All Single	Swing Gates	include nardy	vare with the excepti	<u> </u>	<u>′an</u>	<u>a 8/</u>	·	
alormitt:	alormitt.	(A COTALA E)	AZERA NAMA ADED	CATE			RDWARE	CTO CLUDIC
(NOMINAL)	(NOMINAL)	(ACTUAL)	ITEM NUMBER	GATE	_	LIED	HDW KIT	STOCKING
GATE HEIGHT	GATE OPENING	GATE LEAF WIDTH		WEIGHT	NO	YES	PART #	STYLE/COLOR
	3-1/2'	36-1/2"	W <u>*</u> <u>X</u> 334F-42M	22		•	DSKM	N/A
	4'	45"	W <u>*</u> <u>X</u> 334F-48M	24		•	DSKM	N/A
	5'	62-1/2"	W <u>*</u> <u>X</u> 334F-60M	31		•	DSKM	N/A
3'Н	6'	71"	W <u>*</u> <u>X</u> 334F-72M	34		•	DSKM	N/A
	7'	79-3/4"	W <u>*</u> <u>X</u> 334F-84	36	Ŀ		ardware Section	N/A
	8'	96-1/2"	W <u>*</u> <u>X</u> 334F-96	42	•	for R	ecommendation	N/A
	3-1/2'	36-1/2"	W <u>*</u> <u>X</u> 340F-42M	24		•	DSKM	N/A
	4'	45"	W <u>*</u> <u>X</u> 340F-48M	27		•	DSKM	N/A
	5'	62-1/2"	W <u>*</u> <u>X</u> 340F-60M	34		•	DSKM	N/A
3-1/2' H	6'	71"	W <u>*</u> <u>X</u> 340F-72M	38		•	DSKM	N/A
	7'	79-3/4"	W <u>*</u> <u>X</u> 340F-84	39	•	See H	ardware Section	N/A
	8'	96-1/2"	W <u>*</u> <u>X</u> 340F-96	47	•	for R	ecommendation	N/A
	3-1/2'	36-1/2"	W <u>*</u> <u>X</u> 346F-42M	27		•	DSKM	N/A
	4'	45"	W <u>*</u> <u>X</u> 346F-48M	30		•	DSKM	MAJ/BLK
	5'	62-1/2"	W <u>*</u> <u>X</u> 346F-60M	38		•	DSKM	N/A
4' H	6'	71"	W <u>*</u> <u>X</u> 346F-72M	42		•	DSKM	N/A
	7'	79-3/4"	W <u>*</u> <u>X</u> 346F-84	44			ardware Section	N/A
	8'	96-1/2"	W <u>*</u> <u>X</u> 346F-96	52	•	for R	ecommendation	N/A
	3-1/2'	36-1/2"	W M <u>X</u> 354F-42P	31		•	DSKP	N/A
	4'	45"	W M <u>X</u> 354F-48P	34		•	DSKP	N/A
*4-1/2' H	5'	62-1/2"	W M <u>X</u> 354F-60P	42		•	DSKP	N/A
(MAJESTIC	6'	71"	W M <u>X</u> 354F-72P	47		•	DSKP	N/A
POOL ONLY)	7'	79-3/4"	W M <u>X</u> 354F-84	48	•		ardware Section	N/A
	8'	96-1/2"	W M <u>X</u> 354F-96	57	•	for R	ecommendation	N/A
	3-1/2'	36-1/2"	W <u>*</u> <u>X</u> 358F-42M	32		•	DSKM	N/A
	4'	45"	W <u>*</u> <u>X</u> 358F-48M	35		•	DSKM	CLS, MAJ/BLK
	5'	62-1/2"	W <u>*</u> <u>X</u> 358F-60M	44		•	DSKM	MAJ/BLK
5' H	6'	71"	W <u>*</u> <u>X</u> 358F-72M	49		•	DSKM	N/A
	7'	79-3/4"	W <u>*</u> <u>X</u> 358F-84	51	•	See H	ardware Section	N/A
	8'	96-1/2"	W <u>*</u> <u>X</u> 358F-96	61	•	for R	ecommendation	N/A
	3-1/2'	36-1/2"	W <u>*</u> <u>X</u> 370F-42M	37		•	DSKM	N/A
	4'	45"	W <u>*</u> <u>X</u> 370F-48M	40		•	DSKM	MAJ/BLK
C1 17	5'	62-1/2"	W <u>*</u> <u>X</u> 370F-60M	50		•	DSKM	N/A
6' H	6'	71"	W <u>*</u> <u>X</u> 370F-72M	56		•	DSKM	N/A
	7'	79-3/4"	W <u>*</u> <u>X</u> 370F-84	59	•	See H	ardware Section	N/A
	8'	96-1/2"	W <u>*</u> <u>X</u> 370F-96	70	•	for Ro	ecommendation	N/A

 $\underline{STYLE\ SELECTION} = \ \ \underline{X} = \ \underline{COLOR\ SELECTION}$ 

Single Swing Gate Hardware Kit Includes (DSKM): 2 – TruClose Mini-Multi Adjust Hinges (TCAMA1)

1 – LokkLatch Key-Lockable Gate Latch (LLAAB)

Single Swing Gate Hardware Kit Includes (DSKP): 2 – TruClose Mini-Multi Adjust Hinges (TCAMA1) 1 – MagnaLatch Top Pull Gate Latch (MLTPS2BGA)  $\begin{array}{ccc} & \underline{\mathbf{C}} & \underline{\mathbf{C}} & \underline{\mathbf{B}} = \underline{\mathbf{B}} \\ & \underline{\mathbf{C}} & \underline{\mathbf{B}} = \underline{\mathbf{B}} \\ & \underline{\mathbf{M}} & \underline{\mathbf{N}} = \underline{\mathbf{B}} \\ & \underline{\mathbf{N}} & \underline{\mathbf{C}} \\ & \underline{\mathbf{M}} & \underline{\mathbf{N}} \\ & \underline{\mathbf{C}} & \underline{\mathbf{C}} \\ & \underline$ 

GENESIS =  $\underline{\mathbf{G}}$ WARRIOR =  $\underline{\mathbf{W}}$ 

CRESCENT =  $\underline{\mathbf{L}}$  (3-1/2' & 5' OPENINGS NOT AVAILABLE)

GEMINI = N/A IN 4" AIR GAP

NOMINAL GATE OPENING	PICKET QUANTITY
3-1/2'	7
4'	9
5'	13
6'	15
7'	17 (18 IN CRESCENT)
8'	21

CLASSIC

#### OAMERISTARFENCE, CON

FAX: 1-877-926-3747

1-888-333-3422

3-Rail (Double Flush Bottom)

(4" Air Gap)

GENESIS

WARRIOR

\* NOT AVAILABLE FOR 7' & 10' OPENINGS



All Double Swing Gates include two (2) Gate Leafs.

MAJESTIC

All Double Swing Gates include hardware with the exception of 14' and 16'.

1111 15 0 41 51	I Sur	l literate har	iware with the excep	HARDWARE				
(NOMINAL)	(NOMINAL)	(ACTUAL)	ITEM NUMBER	GATE	SUPF	LIED	HDW KIT	STOCKING
GATE HEIGHT	GATE OPENING	GATE LEAF WIDTH		WEIGHT	NO	YES	PART #	STYLE/COLOR
	7'	36-1/2"	W * X 334F-84MD	44		•	DDKM	N/A
	8'	45"	W * X 334F-96MD	50		•	DDKM	N/A
	10'	62-1/2"	W * X 334F-120MD	64		•	DDKM	N/A
3' H	12'	71"	W * X 334F-144MD	70		•	DDKM	N/A
	14'	79-3/4"	W <u>* X</u> 334F-168D	72	•	See H	ardware Section	N/A
	16'	96-1/2"	W <u>*</u> <u>X</u> 334F-192D	84	•	for R	ecommendation	N/A
	7'	36-1/2"	W <u>*</u> <u>X</u> 340F-84MD	48		•	DDKM	N/A
	8'	45"	W <u>*</u> <u>X</u> 340F-96MD	56		•	DDKM	N/A
	10'	62-1/2"	W <u>*</u> <u>X</u> 340F-120MD	66		•	DDKM	N/A
3-1/2' H	12'	71"	W <u>*</u> <u>X</u> 340F-144MD	78		•	DDKM	N/A
	14'	79-3/4"	W <u>*</u> <u>X</u> 340F-168D	78	•	See H	ardware Section	N/A
	16'	96-1/2"	W <u>*</u> <u>X</u> 340F-192D	94	•	for R	ecommendation	N/A
	7'	36-1/2"	W <u>*</u> <u>X</u> 346F-84 MD	56		•	DDKM	N/A
	8'	45"	W <u>*</u> <u>X</u> 346F-96MD	62		•	DDKM	MAJ/BLK
44.77	10'	62-1/2"	W <u>*</u> <u>X</u> 346F-120MD	70		•	DDKM	N/A
4' H	12'	71"	W <u>*</u> <u>X</u> 346F-144MD	86		•	DDKM	N/A
	14'	79-3/4"	W <u>*</u> <u>X</u> 346F-168D	88	•		ardware Section	N/A
	16'	96-1/2"	W <u>*</u> <u>X</u> 346F-192D	104	• for F		ecommendation	N/A
	7'	36-1/2"	W M <u>X</u> 354F-84MD	62		•	DDKM	N/A
	8'	45"	W M <u>X</u> 354F-96MD	68		•	DDKM	N/A
*4-1/2' H	10'	62-1/2"	W M <u>X</u> 354F-120MD	76		•	DDKM	N/A
(MAJESTIC	12'	71"	W M <u>X</u> 354F-144MD	94		•	DDKM	N/A
ONLY)	14'	79-3/4"	W M <u>X</u> 354F-168D	96	•		ardware Section	N/A
	16'	96-1/2"	W M <u>X</u> 354F-192D	114	•	for R	ecommendation	N/A
	7'	36-1/2"	W <u>*</u> <u>X</u> 358F-84MD	66		•	DDKM	N/A
	8'	45"	W <u>*</u> <u>X</u> 358F-96MD	72		•	DDKM	CLS, MAJ/BLK
51 II	10'	62-1/2"	W <u>*</u> <u>X</u> 358F-120MD	82		•	DDKM	MAJ/BLK
5' H	12'	71"	W <u>*</u> <u>X</u> 358F-144MD	100		•	DDKM	N/A
	14'	79-3/4"	W <u>*</u> <u>X</u> 358F-168D	102	•		ardware Section	N/A
	16'	96-1/2"	W <u>*</u> <u>X</u> 358F-192D	122	•	for R	ecommendation	N/A
	7'	36-1/2"	W <u>*</u> <u>X</u> 370F-84MD	76		•	DDKM	N/A
	8'	45"	W <u>*</u> <u>X</u> 370F-96MD	82		•	DDKM	MAJ/BLK
CH	10'	62-1/2"	W <u>*</u> <u>X</u> 370F-120MD	94		•	DDKM	N/A
6' H	12'	71"	W <u>*</u> <u>X</u> 370F-144MD	114		•	DDKM	N/A
	14'	79-3/4"	W <u>*</u> <u>X</u> 370F-168D	118	•		ardware Section	N/A
	16'	96-1/2"	W <u>*</u> <u>X</u> 370F-192D	140	•	for R	ecommendation	N/A

 $\underline{STYLE\ SELECTION} = \ \underline{*} \ \underline{X} = \underline{COLOR\ SELECTION}$ 

 $CLASSIC = \underline{C} \underline{B} = \overline{BLACK}$  $MAJESTIC = \underline{\mathbf{M}} \quad \underline{\mathbf{N}} = BRONZE$ 

Double Swing Gate Hardware Kit Includes (DDKM): 4 – KwikFit Pivoting Hinge (KFP) 1 – LokkLatch Key-Lockable Gate Latch (LLAAB) GENESIS =  $\mathbf{G}$ WARRIOR =  $\underline{\mathbf{W}}$ 1 – Q-Bolt Cane Bolt (QB124)

CRESCENT =  $\underline{\mathbf{L}}$  (7' & 10' OPENINGS NOT AVAILABLE)

GEMINI = N/A IN 4" AIR GAP

NOMINAL GATE OPENING	PICKET QUANTITY								
3-1/2'	7								
4'	9								
5'	13								
6'	15								
7'	17 (18 IN CRESCENT)								
8'	21								

#### **MONTAGE ATF®** SINGLE SWING GATES

## MAMERISTARFENCE...

1-888-333-3422 FAX: 1-877-926-3747

CLASSIC MAJESTIC 3-Rail (Single Flush Bottom) (3" Air Gap)

GENESIS

**GEMINI** 

All Single Swing Gates include hardware with the exception of 7' and 8'

All Single Swing Gates include hardware with the exception of 7's					and 8'.				
(NOMB)(41)	(NOMINAL)	(ACTUAL)	TEEM NUMBER	CATE	HARDWARE			CTACKING	
(NOMINAL)	(NOMINAL)	(ACTUAL)	ITEM NUMBER	GATE	_	PLIED	HDW KIT	STOCKING	
GATE HEIGHT	GATE OPENING	GATE LEAF WIDTH		WEIGHT	NO	YES	PART #	STYLE/COLOR	
	3-1/2'	36-1/2"	R <u>*</u> <u>X</u> 334F-42M	23		•	DSKM	N/A	
	4'	45"	R <u>*</u> <u>X</u> 334F-48M	26		•	DSKM	N/A	
	5'	62-1/2"	R <u>*</u> <u>X</u> 334F-60M	33		•	DSKM	N/A	
3' H	6'	71"	R <u>*</u> <u>X</u> 334F-72M	38		•	DSKM	N/A	
	7'	79-3/4"	R <u>*</u> <u>X</u> 334F-84	39	•	See H	ardware Section	N/A	
	8'	96-1/2"	R <u>*</u> <u>X</u> 334F-96	46	•	for R	ecommendation	N/A	
	3-1/2'	36-1/2"	R <u>*</u> <u>X</u> 340F-42M	25		•	DSKM	N/A	
	4'	45"	R <u>*</u> <u>X</u> 340F-48M	29		•	DSKM	N/A	
	5'	62-1/2"	R <u>*</u> <u>X</u> 340F-60M	36		•	DSKM	N/A	
3-1/2' H	6'	71"	R <u>*</u> <u>X</u> 340F-72M	42		•	DSKM	N/A	
	7'	79-3/4"	R <u>*</u> <u>X</u> 340F-84	44	•		ardware Section	N/A	
	8'	96-1/2"	R <u>*</u> <u>X</u> 340F-96	51	•	for R	ecommendation	N/A	
	3-1/2'	36-1/2"	R <u>*</u> <u>X</u> 346F-42M	30		•	DSKM	N/A	
	4'	45"	R <u>*</u> <u>X</u> 346F-48M	33		•	DSKM	N/A	
	5'	62-1/2"	R <u>*</u> <u>X</u> 346F-60M	39		•	DSKM	N/A	
4' H	6'	71"	R <u>*</u> <u>X</u> 346F-72M	47		•	DSKM	N/A	
	7'	79-3/4"	R <u>*</u> <u>X</u> 346F-84	49	•	See H	ardware Section	N/A	
	8'	96-1/2"	R <u>*</u> <u>X</u> 346F-96	58	•	for R	ecommendation	N/A	
	3-1/2'	36-1/2"	R M <u>X</u> 354F-42P	34		•	DSKP	N/A	
	4'	45"	R M <u>X</u> 354F-48P	37		•	DSKP	N/A	
*4-1/2' H	5'	62-1/2"	R M <u>X</u> 354F-60P	44		•	DSKP	N/A	
(MAJESTIC	6'	71"	R M <u>X</u> 354F-72P	54		•	DSKP	N/A	
ONLY)	7'	79-3/4"	R M <u>X</u> 354F-84	54	•		ardware Section	N/A	
	8'	96-1/2"	R M <u>X</u> 354F-96	64	•	for R	ecommendation	N/A	
	3-1/2'	36-1/2"	R <u>*</u> <u>X</u> 358F-42M	35		•	DSKM	N/A	
	4'	45"	R <u>*</u> <u>X</u> 358F-48M	39		•	DSKM	N/A	
#1 YY	5'	62-1/2"	R <u>*</u> <u>X</u> 358F-60M	46		•	DSKM	N/A	
5' H	6'	71"	R <u>*</u> <u>X</u> 358F-72M	55		•	DSKM	N/A	
	7'	79-3/4"	R <u>*</u> <u>X</u> 358F-84	58	•	See H	ardware Section	N/A	
	8'	96-1/2"	R <u>*</u> <u>X</u> 358F-96	69	•	for R	ecommendation	N/A	
	3-1/2'	36-1/2"	R <u>*</u> <u>X</u> 370F-42M	40		•	DSKM	N/A	
	4'	45"	R <u>*</u> <u>X</u> 370F-48M	45		•	DSKM	N/A	
()11	5'	62-1/2"	R <u>*</u> <u>X</u> 370F-60M	53		•	DSKM	N/A	
6' H	6'	71"	R <u>*</u> <u>X</u> 370F-72M	63		•	DSKM	N/A	
	7'	79-3/4"	R <u>*</u> <u>X</u> 370F-84	67	•	See H	ardware Section	N/A	
	8'	96-1/2"	R <u>*</u> <u>X</u> 370F-96	79	•	for R	ecommendation	N/A	

 $\frac{\text{STYLE SELECTION}}{\text{CLASSIS}} = \frac{*}{\underline{\mathbf{C}}} \quad \underline{\mathbf{B}} = \frac{\text{COLOR}}{\text{BLACK}}$  $\underline{\mathbf{X}} = \underline{\mathbf{COLOR}} \, \underline{\mathbf{SELECTION}}$ 

Single Swing Gate Hardware Kit Includes (DSKM): 2 – TruClose Mini-Multi Adjust Hinges (TCAMA1) 1 – LokkLatch Key-Lockable Gate Latch (LLAAB)

 $\begin{array}{ll} \text{MAJESTIC} = \ \underline{\mathbf{M}} & \underline{\mathbf{N}} = \text{BRONZE} \\ \text{GENESIS} = \ \underline{\mathbf{G}} \end{array}$ GEMINI =  $\overline{\mathbf{H}}$ 

Single Swing Gate Hardware Kit Includes (DSKP): 2 – TruClose Mini-Multi Adjust Hinges (TCAMA1) 1 – MagnaLatch Top Pull Gate Latch (MLTPS2BGA)

WARRIOR =  $\overline{N}/A$  IN 3" AIR GAP CRESCENT = N/A IN 3" AIR GAP

NOMINAL GATE OPENING	PICKET QUANTITY
3-1/2'	9 (10 IN GEMINI)
4'	11 (12 IN GEMINI)
5'	16
6'	19 (18 IN GEMINI)
7'	21 (22 IN GEMINI)
8'	26

### OAMERISTARFENCE, CON

1-888-333-3422 FAX: 1-877-926-3747

3-Rail (Double Flush Bottom) (3" Air Gap)

CLASSIC







All Double Swing Gates include two (2) Gate Leafs. All Double Swing Gates include hardware with the exception of 14' and 16'.

(NOMINAL)	(NOMINAL)	(ACTUAL)	ITEM NUMBER	GATE			RDWARE	STOCKING
GATE HEIGHT	GATE OPENING	GATE LEAF WIDTH		WEIGHT		YES	HDW KIT	STYLE/COLOR
GATE HEIGHT	GATE OF ENING	GATE LEAF WIDTH		WEIGHT	NO	ILS	PART #	STILE/COLOR
	7'	36-1/2"	R <u>*</u> <u>X</u> 334F-84MD	48		•	DDKM	N/A
	8'	45"	R <u>*</u> <u>X</u> 334F-96MD	54		•	DDKM	N/A
	10'	62-1/2"	R <u>*</u> <u>X</u> 334F-120MD	68		•	DDKM	N/A
3'Н	12'	71"	R <u>*</u> <u>X</u> 334F-144MD	78		•	DDKM	N/A
	14'	79-3/4"	R <u>*</u> <u>X</u> 334F-168D	80	•	See H	ardware Section	N/A
	16'	96-1/2"	R <u>*</u> <u>X</u> 334F-192D	92	•	for R	ecommendation	N/A
	7'	36-1/2"	R <u>*</u> <u>X</u> 340F-84MD	52		•	DDKM	N/A
	8'	45"	R <u>*</u> <u>X</u> 340F-96MD	60		•	DDKM	N/A
	10'	62-1/2"	R <u>*</u> <u>X</u> 340F-120MD	74		•	DDKM	N/A
3-1/2' H	12'	71"	R <u>*</u> <u>X</u> 340F-144MD	86		•	DDKM	N/A
	14'	79-3/4"	R <u>*</u> <u>X</u> 340F-168D	88	•		ardware Section	N/A
	16'	96-1/2"	R <u>*</u> <u>X</u> 340F-192D	102	•	for R	ecommendation	N/A
	7'	36-1/2"	R <u>*</u> <u>X</u> 346F-84MD	62		•	DDKM	N/A
	8'	45"	R <u>*</u> <u>X</u> 346F-96MD	68		•	DDKM	N/A
	10'	62-1/2"	R <u>*</u> <u>X</u> 346F-120MD	80		•	DDKM	N/A
4' H	12'	71"	R <u>* X</u> 346F-144MD	96		•	DDKM	N/A
	14'	79-3/4"	R <u>*</u> <u>X</u> 346F-168D	98	•	See H	ardware Section	N/A
	16'	96-1/2"	R <u>*</u> <u>X</u> 346F-192D	116	•	for R	ecommendation	N/A
	7'	36-1/2"	R M <u>X</u> 354F-84MD	68		•	DDKM	N/A
	8'	45"	R M <u>X</u> 354F-96MD	74		•	DDKM	N/A
*4-1/2' H	10'	62-1/2"	R M <u>X</u> 354F-120MD	88		•	DDKM	N/A
(MAJESTIC	12'	71"	R M <u>X</u> 354F-144MD	108		•	DDKM	N/A
ONLY)	14'	79-3/4"	R M <u>X</u> 354F-168D	110	•	See H	ardware Section	N/A
	16'	96-1/2"	R M <u>X</u> 354F-192D	128	•	for R	ecommendation	N/A
	7'	36-1/2"	R <u>*</u> <u>X</u> 358F-84MD	72		•	DDKM	N/A
	8'	45"	R <u>*</u> <u>X</u> 358F-96MD	80		•	DDKM	N/A
	10'	62-1/2"	R <u>*</u> <u>X</u> 358F-120MD	94		•	DDKM	N/A
5' H	12'	71"	R <u>*</u> <u>X</u> 358F-144MD	112		•	DDKM	N/A
	14'	79-3/4"	R <u>*</u> <u>X</u> 358F-168D	116	•	See H	ardware Section	N/A
	16'	96-1/2"	R <u>*</u> <u>X</u> 358F-192D	138	•		ecommendation	N/A
	7'	36-1/2"	R <u>*</u> <u>X</u> 370F-84MD	82		•	DDKM	N/A
	8'	45"	R <u>*</u> <u>X</u> 370F-96MD	92		•	DDKM	N/A
	10'	62-1/2"	R <u>*</u> <u>X</u> 370F-120MD	108		•	DDKM	N/A
6' H	12'	71"	R <u>*</u> <u>X</u> 370F-144MD	130		•	DDKM	N/A
	14'	79-3/4"	R <u>* X</u> 370F-168D	134	•	See H	ardware Section	N/A
	16'	96-1/2"	R * X 370F-192D	158	•	for R	ecommendation	N/A

 $\underline{\text{CLASSIS}} = \underbrace{\overset{*}{\mathbf{C}}} \quad \underline{\mathbf{X}} = \underline{\text{COLOR}} \\
\underline{\mathbf{CLASSIS}} = \underline{\overset{*}{\mathbf{C}}} \quad \underline{\mathbf{B}} = \underline{\text{BLACK}}$ STYLE SELECTION =  $\underline{\mathbf{X}} = \underline{\mathbf{COLOR}} \, \underline{\mathbf{SELECTION}}$ 

Double Swing Gate Hardware Kit Includes (DDKM): 4 – KwikFit Pivoting Hinge (KFP)

1 – LokkLatch Key-Lockable Gate Latch (LLAAB) 1 – Q-Bolt Cane Bolt (QB124)

 $MAJESTIC = \underline{\underline{M}} \underline{\underline{N}} = BRONZE$ GENESIS =  $\overline{\mathbf{G}}$ 

GEMINI =  $\underline{\mathbf{H}}$ WARRIOR = N/A IN 3" AIR GAP CRESCENT = N/A IN 3" AIR GAP

NOMINAL GATE OPENING	PICKET QUANTITY
3-1/2'	9 (10 IN GEMINI)
4'	11 (12 IN GEMINI)
5'	16
6'	19 (18 IN GEMINI)
7'	21 (22 IN GEMINI)
8,	26

#### **MONTAGE ATF®** MAMERISTAR FENCE, COM **ARCHED SINGLE SWING GATES**

1-888-333-3422 FAX: 1-877-926-3747

2-Rail (Single Arched) (4" Air Gap)

MAJESTIC







All Single Swing Gates include hardware

(NOMINAL)	(NOMINAL)	(ACTUAL)	ITEM NUMBER	GATE		RDWARE	STOCKING	
GATE HEIGHT	` ′	GATE LEAF WIDTH		WEIGHT	NO YES	HDW KIT PART#	STYLE/COLOR	
	3-1/2'	36-1/2"	W <u>*</u> <u>X</u> 234-42AM	20	•	DSKM	N/A	
	4'	45"	W <u>*</u> <u>X</u> 234-48AM	24	•	DSKM	N/A	
3' H	*5'	62-1/2"	W <u>*</u> <u>X</u> 234-60AM	29	•	DSKM	N/A	
	6'	71"	W <u>*</u> <u>X</u> 234-72AM	33	•	DSKM	N/A	
					$\vdash\vdash$			
	3-1/2'	36-1/2"	W <u>*</u> <u>X</u> 240-42AM	22	•	DSKM	N/A	
	4'	45"	W <u>*</u> <u>X</u> 240-48AM	26	•	DSKM	N/A	
3-1/2' H	*5'	62-1/2"	W <u>*</u> <u>X</u> 240-60AM	33	•	DSKM	N/A	
	6'	71"	W <u>*</u> <u>X</u> 240-72AM	38	•	DSKM	N/A	
					$\vdash$			
	3-1/2'	36-1/2"	W <u>*</u> <u>X</u> 246-42AM	26	•	DSKM	N/A	
	4'	45"	W <u>*</u> <u>X</u> 246-48AM	29	•	DSKM	N/A	
4' H	*5'	62-1/2"	W <u>*</u> <u>X</u> 246-60AM	36	•	DSKM	N/A	
	6'	71"	W <u>*</u> <u>X</u> 246-72AM	39	•	DSKM	N/A	
					$\vdash\vdash$			
	3-1/2'	36-1/2"	W <u>*</u> <u>X</u> 258-42AM	41	•	DSKM	N/A	
	4'	45"	W <u>*</u> <u>X</u> 258-48AM	34	•	DSKM	N/A	
5' H	*5'	62-1/2"	W <u>*</u> <u>X</u> 258-60AM	40	•	DSKM	N/A	
	6'	71"	W <u>*</u> <u>X</u> 258-72AM	46	•	DSKM	N/A	
					$\vdash$			

STYLE SELECTION =  $\underline{\mathbf{X}} = \underline{\mathbf{COLOR}}$ 

Single Swing Gate Hardware Kit Includes (DSKM): 2 - TruClose Mini-Multi Adjust Hinges (TCAMA1) 1 – LokkLatch Key-Lockable Gate Latch (LLAAB)

<u>C</u> CLASSIC =  $\mathbf{B} = BLACK$ MAJESTIC =  $\underline{\mathbf{M}}$   $\underline{\mathbf{N}}$  = BRONZE

GENESIS =  $\mathbf{G}$ 

GATE OPENING 3-1/2 4'

All gates are supplied with 2 ea. TruClose Mini-Multi Adjust Hinge (TCAMA1) and 1 ea. LokkLatch (LLAAB)

NOMINAL

PICKET

15

#### **MONTAGE ATF®** AMERISTARFENCE.... ARCHED SINGLE SWING GATES

1-888-333-3422 FAX: 1-877-926-3747

2-Rail (Single Flush Bottom) (4" Air Gap)







All Single Swing Gates include hardware

	g				H.	ARDWARE		
(NOMINAL)	(NOMINAL)	(ACTUAL)	ITEM NUMBER	GATE	SUPPLIED	HDW KIT	STOCKING	
GATE HEIGHT	GATE OPENING	GATE LEAF WIDTH		WEIGHT	NO YES	PART#	STYLE/COLOR	
	3-1/2'	36-1/2"	W <u>*</u> <u>X</u> 234F-42AM	20	•	DSKM	N/A	
	4'	45"	W <u>*</u> <u>X</u> 234F-48AM	25	•	DSKM	N/A	
3' Н	*5'	62-1/2"	W <u>*</u> <u>X</u> 234F-60AM	29	•	DSKM	N/A	
	6'	71"	W <u>*</u> <u>X</u> 234F-72AM	33	•	DSKM	N/A	
	3-1/2'	36-1/2"	W <u>*</u> <u>X</u> 240F-42AM	31	•	DSKM	N/A	
	4'	45"	W <u>*</u> <u>X</u> 240F-48AM	26	•	DSKM	N/A	
3-1/2' H	5'	62-1/2"	W <u>*</u> <u>X</u> 240F-60AM	33	•	DSKM	N/A	
	6'	71"	W <u>*</u> <u>X</u> 240F-72AM	37	•	DSKM	N/A	
	3-1/2'	36-1/2"	W <u>*</u> <u>X</u> 246F-42AM	26	•	DSKM	N/A	
	4'	45"	W <u>*</u> <u>X</u> 246F-48AM	29	•	DSKM	N/A	
4' H	5'	62-1/2"	W <u>*</u> <u>X</u> 246F-60AM	36	•	DSKM	N/A	
	6'	71"	W <u>*</u> <u>X</u> 246F-72AM	39	•	DSKM	N/A	
	3-1/2'	36-1/2"	W M <u>X</u> 246F-42AP	26	•	DSKP	N/A	
4' H	4'	45"	W M <u>X</u> 246F-48AP	29	•	DSKP	N/A	
(MAJESTIC	5'	62-1/2"	W M <u>X</u> 246F-60AP	36	•	DSKP	N/A	
POOL ONLY)	6'	71"	W M <u>X</u> 246F-72AP	39	•	DSKP	N/A	
	3-1/2'	36-1/2"	W <u>*</u> <u>X</u> 258F-42AM	41	•	DSKM	N/A	
	4'	45"	W <u>*</u> <u>X</u> 258F-48AM	34	•	DSKM	N/A	
5' H	5'	62-1/2"	W <u>*</u> <u>X</u> 258F-60AM	40	•	DSKM	N/A	
	6'	71"	W <u>*</u> <u>X</u> 258F-72AM	46	•	DSKM	N/A	

STYLE SELECTION = X = COLOR SELECTION

Single Swing Gate Hardware Kit Includes (DSKM): 2 – TruClose Mini-Multi Adjust Hinges (TCAMA1) 1 – LokkLatch Key-Lockable Gate Latch (LLAAB)

CLASSIC =  $\underline{\mathbf{C}}$   $\underline{\mathbf{B}}$  = BLACK MAJESTIC =  $\underline{\mathbf{M}} \quad \underline{\mathbf{N}} = \text{BRONZE}$ 

GENESIS =

NOMINAL PICKET GATE OPENING QUANTITY 3-1/2 4' 9 13 15

Single Swing Gate Hardware Kit Includes (DSKP): 2 – TruClose Mini-Multi Adjust Hinges (TCAMA1) 1 – MagnaLatch Top Pull Gate Latch (MLTPS2BGA)

All gates except for pool gates are supplied with 2 ea. TruClose Mini-Multi Adjust Hinge (TCAMA1) and 1 ea. LokkLatch (LLAAB). Pool gates are supplied with 2 ea. TruClose Mini-Multi Adjust Hinge (TCAMA1) and 1 ea. MagnaLatch Top Pull (MLTPS-2PGA).

> Effective: 04-15-11 Page 2-28

#### **MONTAGE ATF**® MAMERISTARFENCE, COM **ARCHED SINGLE SWING GATES**

1-888-333-3422 FAX: 1-877-926-3747

3-Rail (Single Arched) (4" Air Gap)







All Single Swing Gates include hardware

		include hardy		HARDWARE			ome evinia	
(NOMINAL)	(NOMINAL)	(ACTUAL)	ITEM NUMBER	GATE	SUPPLIED	HDW KIT	STOCKING	
GATE HEIGHT	GATE OPENING	GATE LEAF WIDTH		WEIGHT	NO YES	PART #	STYLE/COLOR	
	3-1/2'	36-1/2"	W <u>*</u> <u>X</u> 334-42AM	22	•	DSKM	N/A	
	4'	45"	W <u>*</u> <u>X</u> 334-48AM	26	•	DSKM	N/A	
3'Н	5'	62-1/2"	W <u>*</u> <u>X</u> 334-60AM	33	•	DSKM	N/A	
	6'	71"	W <u>*</u> <u>X</u> 334-72AM	37	•	DSKM	N/A	
	3-1/2'	36-1/2"	W <u>*</u> <u>X</u> 340-42AM	24	•	DSKM	N/A	
	4'	45"	W <u>*</u> <u>X</u> 340-48AM	29	•	DSKM	N/A	
3-1/2' H	5'	62-1/2"	W <u>*</u> <u>X</u> 340-60AM	36	•	DSKM	N/A	
	6'	71"	W <u>*</u> <u>X</u> 340-72AM	41	•	DSKM	N/A	
	3-1/2'	36-1/2"	W <u>*</u> <u>X</u> 346-42AM	28	•	DSKM	N/A	
	4'	45"	W <u>*</u> <u>X</u> 346-48AM	32	•	DSKM	N/A	
4' H	5'	62-1/2"	W <u>*</u> <u>X</u> 346-60AM	40	•	DSKM	N/A	
	6'	71"	W <u>*</u> <u>X</u> 346-72AM	45	•	DSKM	N/A	
	3-1/2'	36-1/2"	W <u>*</u> <u>X</u> 358-42AM	33	•	DSKM	N/A	
	4'	45"	W <u>*</u> <u>X</u> 358-48AM	37	•	DSKM	N/A	
5' H	5'	62-1/2"	W <u>*</u> <u>X</u> 358-60AM	46	•	DSKM	N/A	
	6'	71"	W <u>*</u> <u>X</u> 358-72AM	52	•	DSKM	N/A	
	3-1/2'	36-1/2"	W <u>*</u> <u>X</u> 370-42AM	38	•	DSKM	N/A	
	4'	45"	W <u>*</u> <u>X</u> 370-48AM	42	•	DSKM	N/A	
6' H	5'	62-1/2"	W <u>*</u> <u>X</u> 370-60AM	52	•	DSKM	N/A	
	6'	71"	W <u>*</u> <u>X</u> 370-72AM	59	•	DSKM	N/A	

**STYLE SELECTION** =  $\underline{\mathbf{X}} = \underline{\mathbf{COLOR}} \ \underline{\mathbf{SELECTION}}$ 

Single Swing Gate Hardware Kit Includes (DSKM): 2 – TruClose Mini-Multi Adjust Hinges (TCAMA1) 1 – LokkLatch Key-Lockable Gate Latch (LLAAB)

 $CLASSIC = \underline{\underline{C}}$ MAJESTIC =  $\underline{\mathbf{M}}$   $\underline{\mathbf{N}}$  = BRONZE GENESIS =

 $\mathbf{\underline{B}} = \mathrm{BLACK}$ 

NOMINAL GATE OPENING	PICKET QUANTITY
3-1/2'	7
4'	9
5'	13
6'	15

All gates are supplied with 2 ea. TruClose Mini-Multi Adjust Hinge (TCAMA1) and 1 ea. LokkLatch (LLAAB)

#### MERISTARFENCE, CON **MONTAGE ATF® ARCHED SINGLE SWING GATES**

1-888-333-3422 FAX: 1-877-926-3747

3-Rail (Single Flush Bottom) (4" Air Gap)







All Single Swing Gates include hardware

(NOMINAL)	(NOMINAL)	(ACTUAL)	ITEM NUMBER	GATE	HARDWARE			STOCKING
GATE HEIGHT	GATE OPENING	GATE LEAF WIDTH	112.11.110.1122.11	WEIGHT	NO		HDW KIT	STYLE/COLOR
JATE HEIGHT	GATE OF ENING				110		PART #	STILE/COLOR
	3-1/2'	36-1/2"	W <u>*</u> <u>X</u> 334F-42 AM	23	Ш	•	DSKM	N/A
	4'	45"	W <u>*</u> <u>X</u> 334F-48AM	26	ш	•	DSKM	N/A
21.77	5'	62-1/2"	W <u>*</u> <u>X</u> 334F-60AM	33	Ш	•	DSKM	N/A
3'H	6'	71"	W <u>*</u> <u>X</u> 334F-72AM	37	Ш	•	DSKM	N/A
					Ш			
					Ш			
	3-1/2'	36-1/2"	W <u>*</u> <u>X</u> 340F-42AM	23	$\Box$	•	DSKM	N/A
	4'	45"	W <u>*</u> <u>X</u> 340F-48AM	29	Ш	•	DSKM	N/A
2 1/21 11	5'	62-1/2"	W <u>*</u> <u>X</u> 340F-60AM	36	Ш	•	DSKM	N/A
3-1/2' H	6'	71"	W <u>*</u> <u>X</u> 340F-72AM	41	ш	•	DSKM	N/A
					$\vdash \vdash$			
	3-1/2'	36-1/2"	W * X 346F-42AM	28		•	DSKM	N/A
	4'	45"	W * X 346F-48AM	32		•	DSKM	N/A N/A
	5'	62-1/2"	W * X 346F-60AM	40				
4' H	6'	71"	W <u>* X</u> 346F-72AM	45	$\vdash$	•	DSKM	N/A
	0,	71"	W <u>"                                   </u>	45		•	DSKM	N/A
	3-1/2'	36-1/2"	W M <u>X</u> 354F-42AP	24		•	DSKP	N/A
	4'	45"	W M <u>X</u> 354F-48AP	36		•	DSKP	N/A
*4-1/2' H	5'	62-1/2"	W M <u>X</u> 354F-60AP	44		•	DSKP	N/A
(MAJESTIC	6'	71"	W M <u>X</u> 354F-72AP	50		•	DSKP	N/A
POOL ONLY)								
	3-1/2'	36-1/2"	W * X 358F-42 AM	33				NT/A
	4'	45"	W * X 358F-48AM	37	$\vdash$	•	DSKM	N/A
	5'	62-1/2"	W * X 358F-60AM	46		•	DSKM	N/A
5' H	6'	71"	W * X 358F-72AM	52		•	DSKM	N/A N/A
-	0.	/1"	v <u> </u>	34		•	DSKM	IN/A
	3-1/2'	36-1/2"	W <u>* X</u> 370F-42AM	38		•	DSKM	N/A
	4'	45"	W <u>*</u> <u>X</u> 370F-48AM	42		•	DSKM	N/A
	5'	62-1/2"	W <u>*</u> <u>X</u> 370F-60AM	52		•	DSKM	N/A
6' H	6'	71"	W <u>*</u> <u>X</u> 370F-72AM	59		•	DSKM	N/A

 $\underline{STYLE} \ \underline{SELECTION} = \underline{*} \underline{X} = \underline{COLOR} \ \underline{SELECTION}$ 

Single Swing Gate Hardware Kit Includes (DSKM): 2 – TruClose Mini-Multi Adjust Hinges (TCAMA1) 1 – LokkLatch Key-Lockable Gate Latch (LLAAB)

 $CLASSIC = \underline{C} \underline{B} = BLACK$  $MAJESTIC = \underline{\underline{M}} \underline{\underline{N}} = BRONZE$ 

GENESIS =  $\mathbf{G}$ 

Single Swing Gate Hardware Kit Includes (DSKP): 2 – TruClose Mini-Multi Adjust Hinges (TCAMA1) 1 – MagnaLatch Top Pull Gate Latch (MLTPS2BGA)

NOMINAL GATE OPENING	PICKET QUANTITY
3-1/2'	7
4'	9
5'	13
6'	15

All gates except for pool gates are supplied with 2 ea. TruClose Mini-Multi Adjust Hinge (TCAMA1) and 1 ea. LokkLatch (LLAAB). Pool gates are supplied with 2 ea. TruClose Mini-Multi Adjust Hinge (TCAMA1) and I ea. MagnaLatch Top Pull (MLTPS-2PGA).

# MONTAGE ATF® GATE KITS

## MAMERISTAR FENCE, COM

1-888-333-3422 FAX: 1-877-926-3747

ITEM DESCRIPTION	SWING TYPE	(NOMINAL) PANEL HEIGHT	(ACTUAL) GATE END LENGTH	ITEM NUMBER	WEIGHT
Montage Single Swing Gate Kit		4' H	46"	W <u>X</u> 46-WG	14
Manage single swing since 1110	SINGLE SWING KITS	5' H	58"	W <u>X</u> 58-WG	16
		6' H	70"	W <u>X</u> 70-WG	18
	Single Walk Gate (WG) Ki 2 - Gate Ends - 1-1/4" Squar 2 - Female Frame Hinges - 1 2 - Male Post Hinges - 2" 1 - Latch Fork - 2" 1 - Latch Collar - 1-1/4"	e		X = COLOR SELF <u>B</u> = BLACK <u>N</u> = BRONZE	CTION
Montage Double Swing Gate Kit	DOUBLE CHIEVE WITE	4' H	46"	W <u>X</u> 46-DD	32
	DOUBLE SWING KITS	5' H	58"	W <u>X</u> 58-DD	36
	D. H. D.: (DD) E.:	6' H	70"	W X 70-DD	40
	Double Drive (DD) Kit incl 4 - Gate Ends - 1-1/4" Squar 6 - Female Frame Hinges - 1 4 - Male Post Hinges - 2" 1 - Latch Fork - 1-1/4" 1 - Latch Collar - 1-1/4" 1 - Cane Bolt - 48"  Note: Kits intended taller than the panel I	e -1/4" for use with Majesti	ic Flush Bottom panels sh	X = COLOR SELE B = BLACK N = BRONZE	

NOTE: Gates fabricated by welding of gate ends to panel remnants are excluded from the welded fence warranty.

## **GATE ENDS**

ITEM DESCRIPTION	PART NUMI	BER/COLOR	- LENGTH	BOX	WT
	BLACK	BRONZE	LENGTH	QTY	EA
1-1/4" Sq. x 16 Ga. Steel Gate End	HB234	HN234	1-1/4" x 34"	8	2.90
	HB240	HN240	1-1/4" x 40"	8	3.45
	HB246	HN246	1-1/4" x 46"	8	3.83
	HB248	HN248	1-1/4" x 48"	8	4.00
	HB258	HN258	1-1/4" x 58"	8	4.95
	HB259	HN259	1-1/4" x 59"	8	5.05
	HB270	HN270	1-1/4" x 70"	8	6.00
	HB271	HN271	1-1/4" x 71"	8	6.30
	NOTE: Gate Ends are	supplied with 1-1/4" S	q. PVC caps.		

Page 2-31 Effective: 04-15-11